





Karori Cricket Club, KCC 1st XI vs Eastern Suburbs, Floor Court Eastern Suburbs Premiers

Eastern Suburbs, Floor Court Eastern Suburbs Premiers - Won by 5 wickets

Date: Sat 30 Oct 2021
Location: New Zealand - Wellington

Match Type: Twenty20
Scorer: Kathy Dent

Toss: Karori Cricket Club, KCC 1st XI won the toss and elected to Bat

URL: https://www.crichq.com/matches/958850

Karori Cricket Club, KCC 1st XI Eastern Suburbs, Floor Court **Eastern Suburbs Premiers** Score 86-10 Score 87-5 Overs 17.5 Overs 14.1 AT Fletcher LR Johns Clark Murray Kaleb Gilhooly Jakob Bhula Patrick Howes LR Roche Jimad Khan Peter Younghusband A Leonard Jonny Fletcher J Logan Ben Soper Jacob Madigan DC Pile FJM Murray JW Hartshorn * Josh Ormrod Jakob Vandenberg AW O'Malley Jed Wiggins Nate Wiggins D Sasikumar

Scorecards

| 1st Innings Bat | tting: Karori Cricket Club, KCC 1st XI | | R | В | 4's | 6's | SR | |
|---|--|-------------------------------|----|----|-----|-----|----------|--|
| AT Fletcher | !/ | c LR Johns b A Leonard | 0 | 3 | 0 | 0 | 0.0 | |
| Clark Murray | 1// | c J Logan b Jed Wiggins | 1 | 6 | 0 | 0 | 16.67 | |
| Jakob Bhula | 1.12.111.611.// | c Josh Ormrod b J Logan | 15 | 20 | 0 | 1 | 75.0 | |
| Peter Younghusban d | 14// | b Jed Wiggins | 5 | 7 | 1 | 0 | 71.43 | |
| LR Roche | .1611.1.1211.// | c Patrick Howes b Jed Wiggins | 15 | 16 | 0 | 1 | 93.75 | |
| Jonny Fletcher | !/ | c A Leonard b Jed Wiggins | 0 | 4 | 0 | 0 | 0.0 | |
| Ben Soper | // | b J Logan | 0 | 2 | 0 | 0 | 0.0 | |
| Jakob Vandenberg | 4.// | lbw b J Logan | 4 | 9 | 1 | 0 | 44.44 | |
| JW Hartshorn * | 11121.1// | st LR Johns b FJM Murray | 7 | 11 | 0 | 0 | 63.64 | |
| DC Pile | 1111414.1.1.1.1411 | not out | 23 | 22 | 3 | 0 | 104.55 | |
| AW O'Malley | 1611.// | c A Leonard b Patrick Howes | 9 | 7 | 0 | 1 | 128.57 | |
| Extras | (w 6, lb 1) | | 7 | | | | | |
| Total | (10 wickets; 17.5 overs) | | 86 | | | | 4.82 RPO | |
| Fall of Wicket: 0-1 (AT Fletcher 0.3 ov), 4-2 (Clark Murray 1.6 ov), 14-3 (Peter Younghusband 3.5 ov), 36-4 (Jakob Bhula 7.4 ov), 37-5 (Jonny Fletcher 8.4 ov), 41-6 (Ben Soper 9.3 ov), 41-7 (LR Roche 10.1 ov), 46-8 (Jakob Vandenberg 11.2 ov), 63-9 (JW Hartshorn 14.4 ov), 86-10 (AW O'Malley 17.5 ov) | | | | | | | | |

| Bowling: Eastern Suburbs, Floor Court Eastern Suburbs | 0 | М | R | W | EC | AV | EX |
|---|-----|---|----|---|-------|-------|-------|
| A Leonard | 3.0 | 0 | 15 | 1 | 5.00 | 15.00 | (w 2) |
| Jed Wiggins | 4.0 | 0 | 17 | 4 | 4.25 | 4.25 | (w 1) |
| FJM Murray | 4.0 | 0 | 15 | 1 | 3.75 | 15.00 | (w 2) |
| Josh Ormrod | 1.0 | 0 | 14 | 0 | 14.00 | - | (w 1) |
| J Logan | 4.0 | 0 | 10 | 3 | 2.50 | 3.33 | |
| Patrick Howes | 1.5 | 0 | 14 | 1 | 7.64 | 14.00 | |

| 2nd Innings Ba | R | В | 4's | 6's | SR | | | |
|---|----------------------------------|------------------------------------|-----|-----|----|---|----------|--|
| J Logan | 1.4.141.// | lbw b DC Pile | 11 | 10 | 2 | 0 | 110.0 | |
| LR Johns | 1.146.1.4.1161.1.41.11614121.111 | not out | 52 | 46 | 4 | 3 | 113.04 | |
| D Sasikumar | 1// | c LR Roche b JW Hartshorn * | 1 | 3 | 0 | 0 | 33.33 | |
| Jimad Khan | 1.12111.// | c Clark Murray b Jakob Vandenberg | 7 | 10 | 0 | 0 | 70.0 | |
| Patrick Howes | 12.2// | c Jakob Bhula b Peter Younghusband | 5 | 9 | 0 | 0 | 55.56 | |
| Nate Wiggins | .11.// | c Jakob Bhula b AT Fletcher | 2 | 4 | 0 | 0 | 50.0 | |
| Kaleb Gilhooly | 1 | not out | 1 | 4 | 0 | 0 | 25.0 | |
| Extras | (w 3, nb 1, b 1, lb 3) | | 8 | | | | | |
| Total | (5 wickets; 14.1 overs) | | 87 | | | | 6.14 RPO | |
| Did Not Bat: A Leonard, Jacob Madigan, FJM Murray, Josh Ormrod, Jed Wiggins Fall of Wicket: 29-1 (J Logan 3.5 ov), 30-2 (D Sasikumar 4.2 ov), 64-3 (Jimad Khan 8.3 ov), 80-4 (Patrick Howes 11.5 ov), 84-5 (Nate Wiggins 13.1 ov) | | | | | | | | |

| Bowling: Karori Cricket Club, KCC 1st XI | 0 | М | R | W | EC | AV | EX |
|--|-----|---|----|---|-------|-------|-------------|
| JW Hartshorn * | 3.0 | 0 | 12 | 1 | 4.00 | 12.00 | (w 2) |
| Jakob Bhula | 1.0 | 0 | 12 | 0 | 12.00 | - | |
| Jakob Vandenberg | 4.0 | 0 | 26 | 1 | 6.50 | 26.00 | |
| DC Pile | 2.0 | 0 | 15 | 1 | 7.50 | 15.00 | |
| Peter Younghusband | 3.0 | 0 | 17 | 1 | 5.67 | 17.00 | (w 1, nb 1) |
| AT Fletcher | 1.0 | 1 | 0 | 1 | 0.00 | 0.00 | |
| Jonny Fletcher | 0.1 | 0 | 1 | 0 | 6.00 | - | |

| Karori Cricket Club, KCC 1st XI 86-10 | Team Report | Eastern Suburbs, Floor Court Eastern Suburbs Premiers 87-5 |
|--|-------------------------------------|--|
| Daniel Pile-23(22), Jakob Bhula-15(20), Liam Roche-15(16) | Three highest scores | Lauchie Johns-52(46), Jacob Logan-11(10), Jimad Khan-7(10) |
| Daniel Pile, Alex O'Malley-23(19), Jakob Bhula, Liam Roche-22(26), James Hartshorn, Daniel Pile-17(26) | Three highest partnerships | Lauchie Johns, Jimad Khan-34(28), Jacob Logan, Lauchie Johns-29(23), Lauchie Johns, Patrick Howes-16(23) |
| 0 0.0% of total overs | Maidens faced | 0 0.0% of total overs |
| 6 5.61% of total balls | Wides faced | 3 3.49% of total balls |
| 0 0.0% of total balls | No Balls faced | 1 1.16% of total balls |
| 61 57.01% of total balls | Dot Balls faced | 44 51.16% of total balls |
| 35 40.7% of total runs | 1s scored | 29 33.33% of total runs |
| 3 6.98% of total runs | 2s scored | 4 9.2% of total runs |
| 0 0.0% of total runs | 3s scored | 0 0.0% of total runs |
| 5 23.26% of total runs | 4s scored | 6 27.59% of total runs |
| 0 0.0% of total runs | 5s scored | 0 0.0% of total runs |
| 3 20.93% of total runs | 6s scored | 3 20.69% of total runs |
| 20 (18) 23.26% of total runs | Runs scored off 1st ball of over | 11 (15) 12.64% of total runs |
| 11 (18) 12.79% of total runs | Runs scored off 2nd ball of over | 12 (14) 13.79% of total runs |
| 10 (18) 11.63% of total runs | Runs scored off 3rd ball of over | 6 (14) 6.9% of total runs |
| 14 (18) 16.28% of total runs | Runs scored off 4th ball of over | 11 (14) 12.64% of total runs |
| 6 (18) 6.98% of total runs | Runs scored off 5th ball of over | 13 (14) 14.94% of total runs |
| 10 (17) 11.63% of total runs | Runs scored off 6th ball of over | 20 (14) 22.99% of total runs |
| 8 (6) 9.3% of total runs | Runs scored off 7th ball of over | 0 (3) 0.0% of total runs |
| | Runs scored off 8th ball of over | 6 (1) 6.9% of total runs |
| | | |

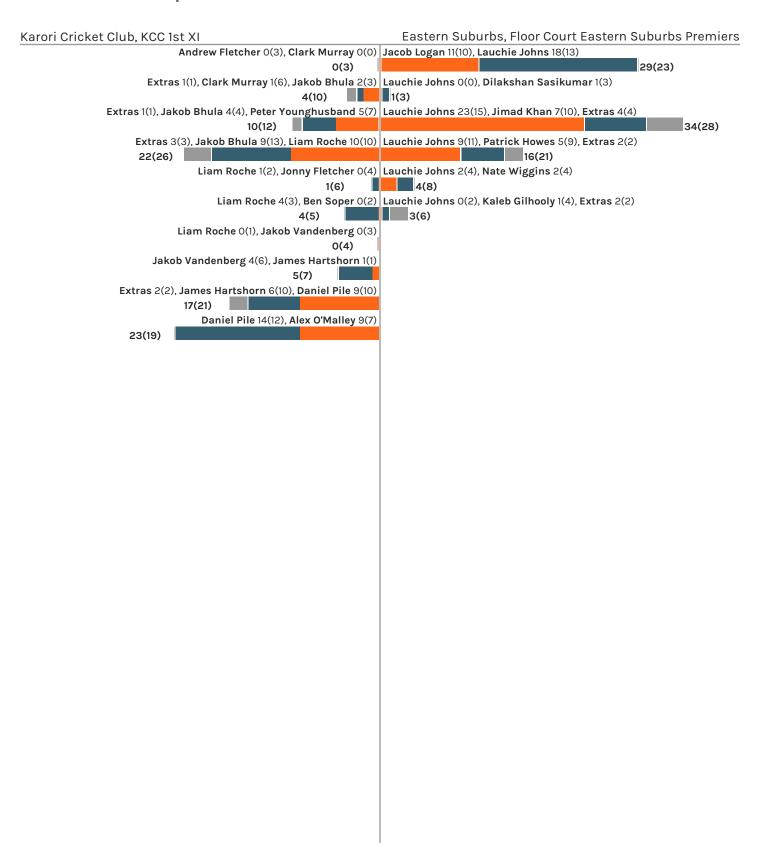


1st Innings - Karori..., KCC 1st XI

2nd Innings - Eastern Suburbs, Floor Court...



Match Partnerships





J Logan First Place 11.08 MVP Points

| Rank | Playe | r | MVP Points | Team |
|------|-------|--------------------|------------|--|
| 1 | 4 | J Logan | 11.08 | Eastern Suburbs, Floor Court Eastern Suburbs Premiers |
| 2 | 0 | LR Johns | 11.02 | Eastern Suburbs, Floor Court Eastern Suburbs Premiers |
| 3 | 0 | Jed Wiggins | 8.69 | Eastern Suburbs, Floor Court Eastern Suburbs Premiers |
| 4 | 175 | DC Pile | 5.64 | Karori Cricket Club, KCC 1st XI |
| 5 | 0 | A Leonard | 4.14 | Eastern Suburbs, Floor Court Eastern Suburbs Premiers |
| 6 | 0 | Jakob Bhula | 3.71 | Karori Cricket Club, KCC 1st XI |
| 7 | 0 | LR Roche | 3.18 | Karori Cricket Club, KCC 1st XI |
| 8 | 0 | JW Hartshorn * | 2.54 | Karori Cricket Club, KCC 1st XI |
| 9 | 0 | Patrick Howes | 2.06 | Eastern Suburbs, Floor Court Eastern Suburbs Premiers |
| 10 | 0 | Peter Younghusband | 1.86 | Karori Cricket Club, KCC 1st XI |
| 11 | | FJM Murray | 1.68 | Eastern Suburbs, Floor Court Eastern Suburbs Premiers |
| 12 | 8 | AT Fletcher | 1.67 | Karori Cricket Club, KCC 1st XI |
| 13 | | AW O'Malley | 1.32 | Karori Cricket Club, KCC 1st XI |
| 14 | 0 | Jakob Vandenberg | 1.21 | Karori Cricket Club, KCC 1st XI |
| 15 | 0 | Clark Murray | 0.99 | Karori Cricket Club, KCC 1st XI |
| | | | | |

| Rank | Player | MVP Points | Team |
|------|----------------|------------|--|
| 16 | Jimad Khan | 0.38 | Eastern Suburbs, Floor Court Eastern Suburbs Premiers |
| 17 | Josh Ormrod | 0.33 | Eastern Suburbs, Floor Court Eastern Suburbs Premiers |
| 18 | Jacob Madigan | 0.0 | Eastern Suburbs, Floor Court Eastern Suburbs Premiers |
| 19 | Nate Wiggins | -0.01 | Eastern Suburbs, Floor Court Eastern Suburbs Premiers |
| 20 | D Sasikumar | -0.11 | Eastern Suburbs, Floor Court Eastern Suburbs Premiers |
| 21 | Ben Soper | -0.16 | Karori Cricket Club, KCC 1st XI |
| 22 | Kaleb Gilhooly | -0.21 | Eastern Suburbs, Floor Court Eastern Suburbs Premiers |
| 23 | Jonny Fletcher | -0.32 | Karori Cricket Club, KCC 1st XI |

1st Innings: 86-10 (17.5 Overs)

Bowling: Eastern Suburbs, Floor Court Eastern Suburbs Premiers

| Power Play | Over | Runs | Balls | Wicket | RPO | Total | Bowler |
|------------|------|------|-----------|--------|------|-------|---------------|
| | 1 | 1 | W wd | 1 | 0.86 | 1 | Adam Leonard |
| | 2 | 3 | 11.1.W | 2 | 2.0 | 4 | Jed Wiggins |
| | 3 | 5 | 12 wd .1 | 2 | 2.84 | 9 | Adam Leonard |
| | 4 | 6 | 14W wd. | 3 | 3.6 | 15 | Jed Wiggins |
| | 5 | 2 | 11. | 3 | 3.4 | 17 | Felix Murray |
| | 6 | 14 | 6 wd 16 | 3 | 5.03 | 31 | Josh Ormrod |
| | 7 | 3 | 1wd.1 | 3 | 4.74 | 34 | Felix Murray |
| | 8 | 2 | 1.1W | 4 | 4.5 | 36 | Jacob Logan |
| | 9 | 4 | .1.W21 | 5 | 4.44 | 40 | Jed Wiggins |
| | 10 | 1 | 1.W | 6 | 4.1 | 41 | Jacob Logan |
| | 11 | 4 | W4 | 7 | 4.09 | 45 | Jed Wiggins |
| | 12 | 2 | 1 W 1 . | 8 | 3.92 | 47 | Jacob Logan |
| | 13 | 5 | wd 1.111. | 8 | 3.95 | 52 | Felix Murray |
| | 14 | 6 | 21lb+1.11 | 8 | 4.14 | 58 | Jacob Logan |
| | 15 | 5 | 41.W | 9 | 4.2 | 63 | Felix Murray |
| | 16 | 7 | 4.11.1 | 9 | 4.38 | 70 | Patrick Howes |
| | 17 | 9 | .161.1 | 9 | 4.65 | 79 | Adam Leonard |
| | 18 | 7 | 4111W | 10 | 4.82 | 86 | Patrick Howes |



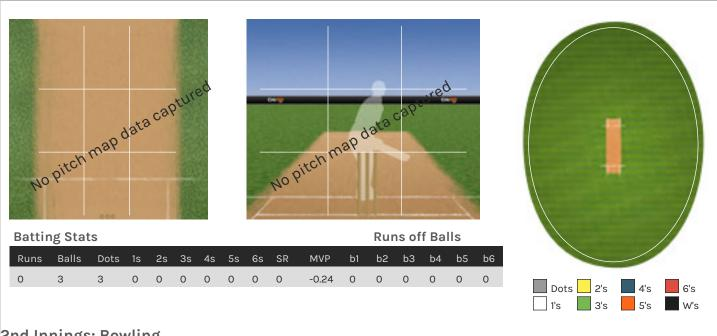
2nd Innings: 87-5 (14.1 Overs)

Bowling: Karori Cricket Club, KCC 1st XI

| Power Play | Over | Runs | Balls | Wicket | RPO | Total | Bowler |
|------------|------|------|----------------|--------|------|-------|--------------------|
| | 1 | 6 | 11.4 | 0 | 6.0 | 6 | James Hartshorn |
| | 2 | 12 | .1.146 | 0 | 9.0 | 18 | Jakob Bhula |
| | 3 | 6 | 41.1 | 0 | 8.0 | 24 | Jakob Vandenberg |
| | 4 | 6 | .4.1W1 | 1 | 7.5 | 30 | Daniel Pile |
| | 5 | 2 | . W wd 1 . | 2 | 6.19 | 32 | James Hartshorn |
| | 6 | 10 | 61lb+1.11 | 2 | 7.0 | 42 | Daniel Pile |
| | 7 | 8 | .1.412 | 2 | 7.14 | 50 | Jakob Vandenberg |
| | 8 | 12 | .111 wd 1 nb 6 | 2 | 7.44 | 62 | Peter Younghusband |
| | 9 | 8 | 11W141 | 3 | 7.78 | 70 | Jakob Vandenberg |
| | 10 | 3 | 21 | 3 | 7.3 | 73 | Peter Younghusband |
| | 11 | 4 | .12 wd. | 3 | 6.9 | 77 | James Hartshorn |
| | 12 | 3 | lb+1 2 W . | 4 | 6.67 | 80 | Peter Younghusband |
| | 13 | 4 | 1111 | 4 | 6.46 | 84 | Jakob Vandenberg |
| | 14 | 2 | W . lb+1 by+1 | 5 | 6.14 | 86 | Andrew Fletcher |
| | 15 | 1 | 1 | 5 | 6.14 | 87 | Jonny Fletcher |

AT Fletcher Team: Karori Cricket Club, KCC 1st XI Played: 2021-10-30 R/H Batsmen Age: 28

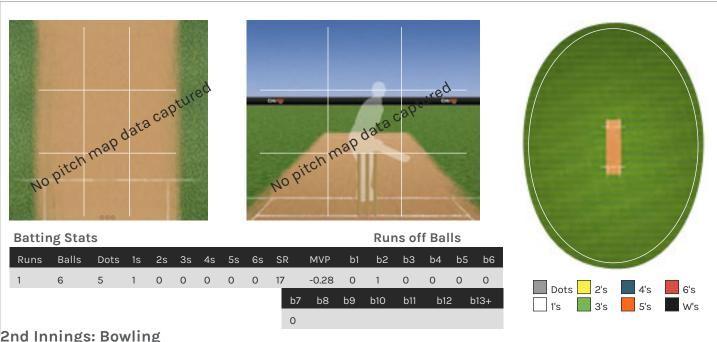






Clark Murray Team: Karori Cricket Club, KCC 1st XI Played: 2021-10-30 Age: 21

1st Innings: Batting

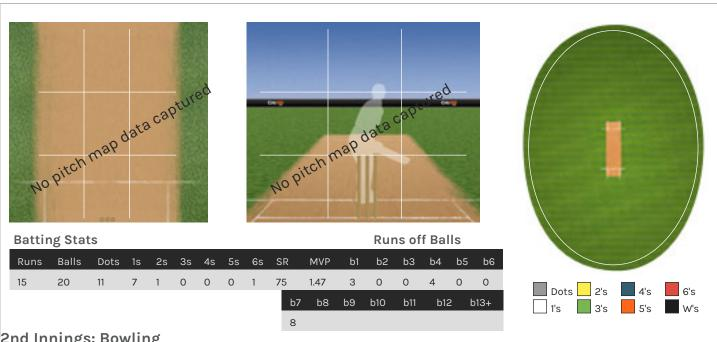




Jakob Bhula Team: Karori Cricket Club, KCC 1st XI Played: 2021-10-30 Age: 22



1st Innings: Batting



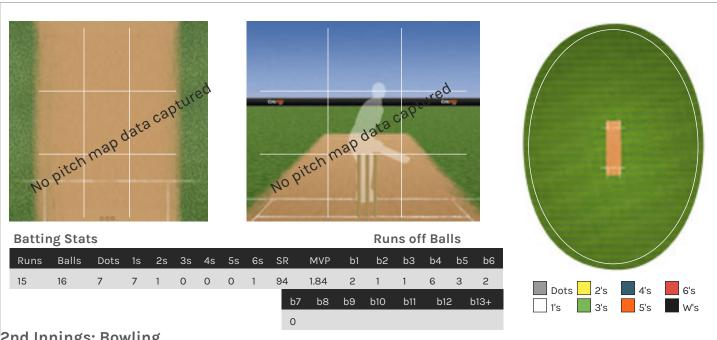


LR Roche

Team: Karori Cricket Club, KCC 1st XI Played: 2021-10-30 R/H Batsmen, R/A Bowler Off Spin Age: 22



1st Innings: Batting

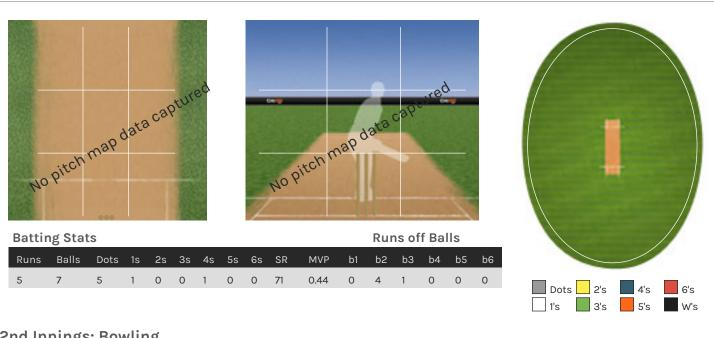


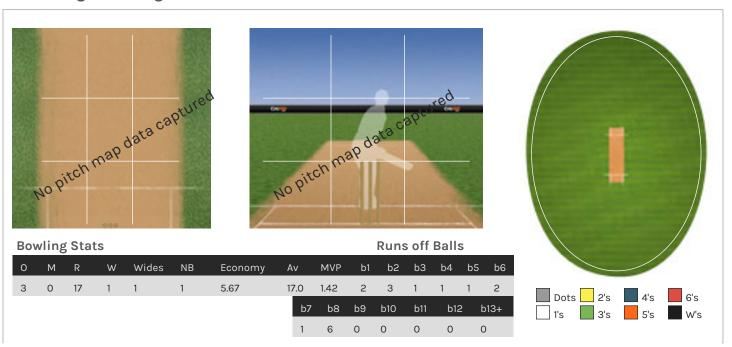


Peter Younghusband Team: Karori Cricket Club, KCC 1st XI Played: 2021-10-30 Age: 31



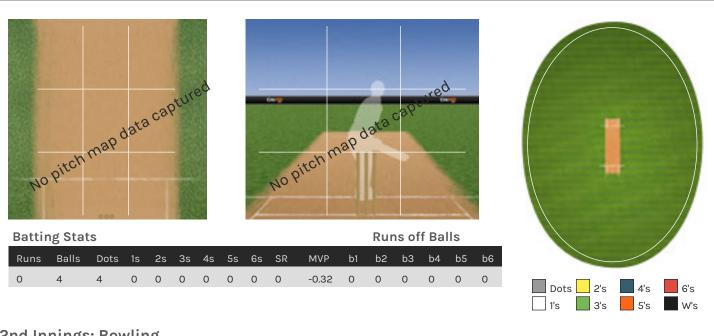






Jonny Fletcher Team: Karori Cricket Club, KCC 1st XI Played: 2021-10-30 Age: 30

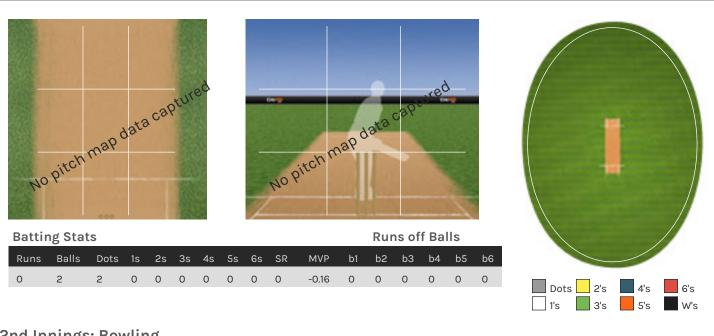
1st Innings: Batting





Ben Soper Team: Karori Cricket Club, KCC 1st XI Played: 2021-10-30 Age: 22

1st Innings: Batting








DC Pile

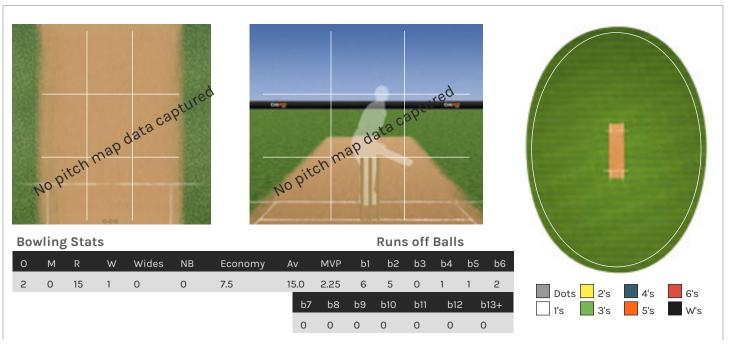
Team: Karori Cricket Club, KCC 1st XI Played: 2021-10-30 R/H Batsmen, L/A Bowler Orthodox Age: 24



1st Innings: Batting



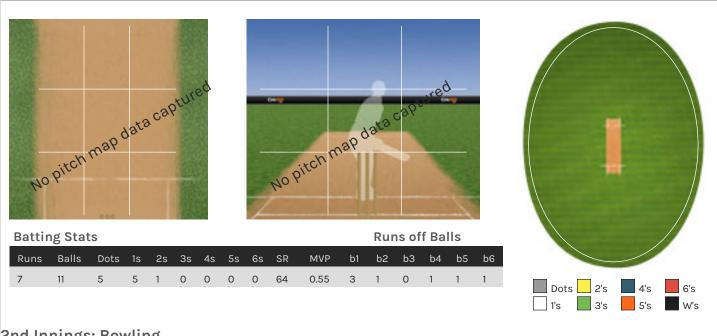




JW Hartshorn * Team: Karori Cricket Club, KCC 1st XI Played: 2021-10-30 R/H Batsmen, R/A Bowler Medium Fast Age: 24



1st Innings: Batting

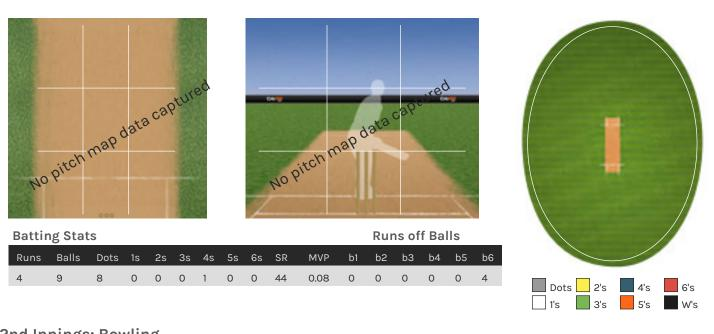




Jakob Vandenberg Team: Karori Cricket Club, KCC 1st XI Played: 2021-10-30 Age: 19



1st Innings: Batting



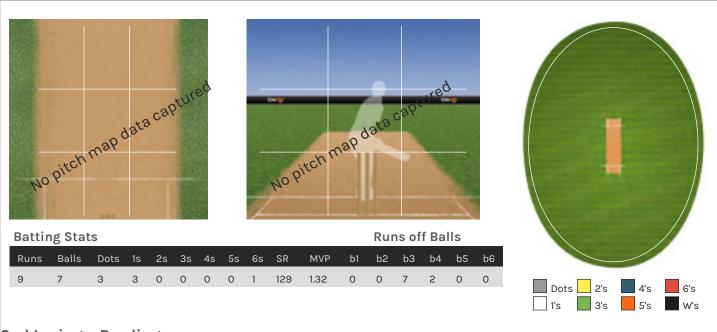



AW O'Malley

Team: Karori Cricket Club, KCC 1st XI Played: 2021-10-30 R/H Batsmen, R/A Bowler Medium Fast Age: 24



1st Innings: Batting





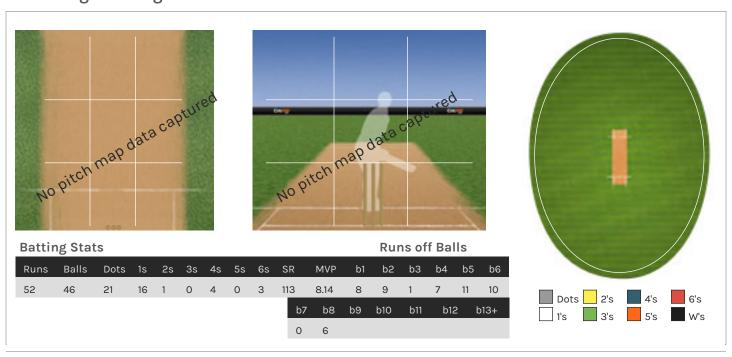
LR Johns

11.02 Pts

Team: Eastern Suburbs, Floor Court Eastern Suburbs Premiers Played: 2021-10-30 R/H Batsmen, Wicket-keeper, Chinaman Age: 25

1st Innings: Bowling






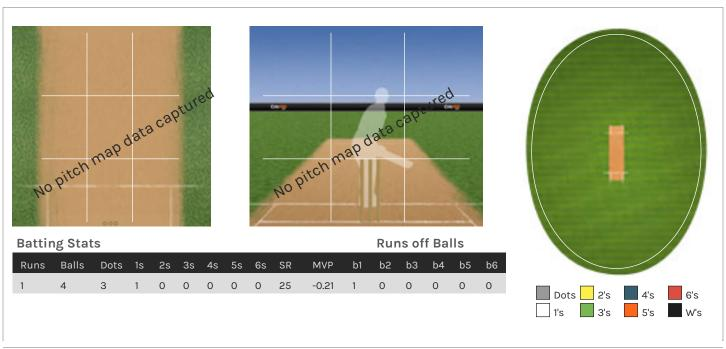
Kaleb Gilhooly

-0.21 Pts

Team: Eastern Suburbs, Floor Court Eastern Suburbs Premiers Played: 2021-10-30 L/H Batsmen, L/A Bowler Medium Age: 25

1st Innings: Bowling





2

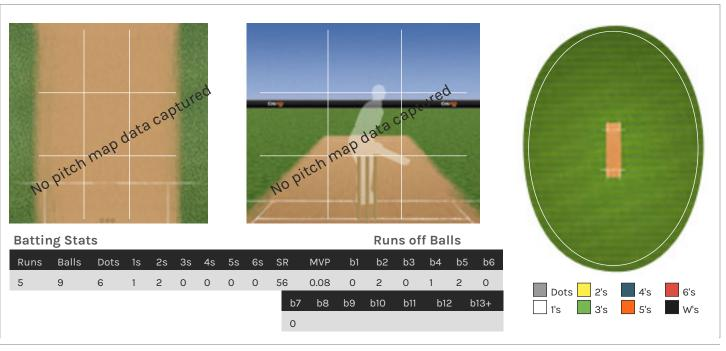
Patrick Howes

2.06 Pts

Team: Eastern Suburbs, Floor Court Eastern Suburbs Premiers Played: 2021-10-30 L/H Batsmen, L/A Bowler Orthodox Age: 23

1st Innings: Bowling





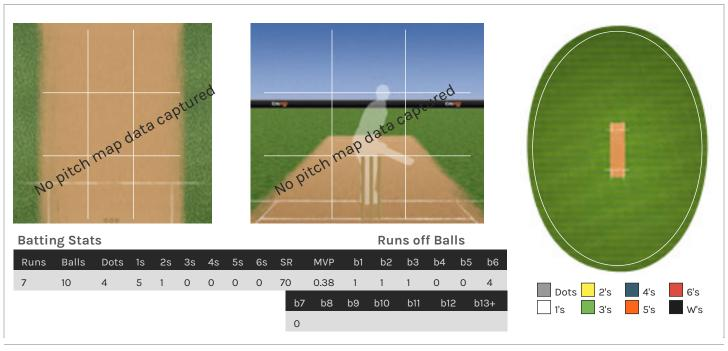
Jimad Khan

0.38 Pts

Team: Eastern Suburbs, Floor Court Eastern Suburbs Premiers Played: 2021-10-30 R/H Batsmen, R/A Bowler Age: 36

1st Innings: Bowling





2

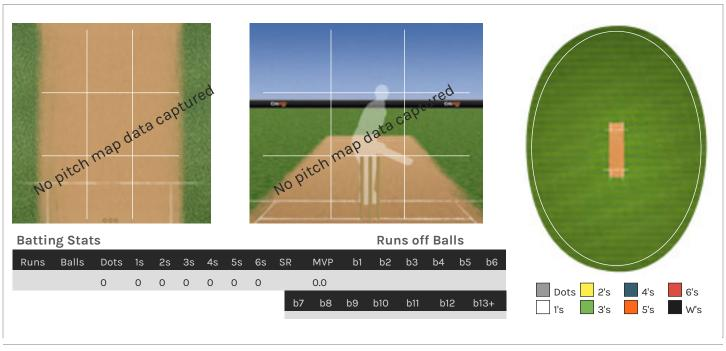
A Leonard

Team: Eastern Suburbs, Floor Court Eastern Suburbs Premiers Played: 2021-10-30 R/H Batsmen, R/A Bowler Fast Age: 25



1st Innings: Bowling





J Logan



Team: Eastern Suburbs, Floor Court Eastern Suburbs Premiers Played: 2021-10-30 R/H Batsmen, L/A Bowler Orthodox Age: 20

0

1st Innings: Bowling

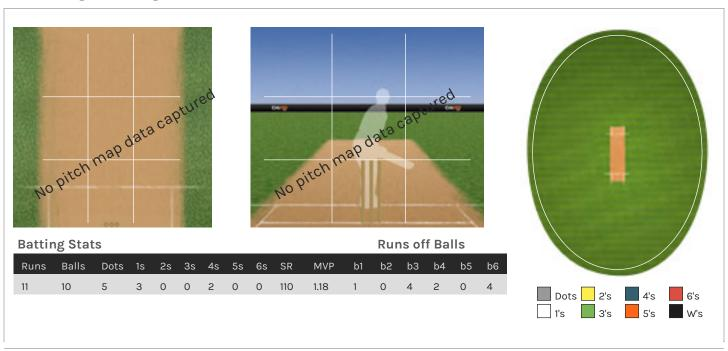


0

1.35

2nd Innings: Batting

0




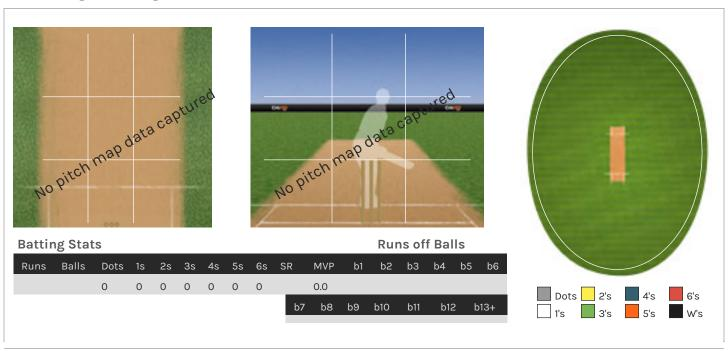
2

Jacob Madigan

Team: Eastern Suburbs, Floor Court Eastern Suburbs Premiers Played: 2021-10-30 R/H Batsmen, R/A Bowler Medium Fast Age: 18

1st Innings: Bowling





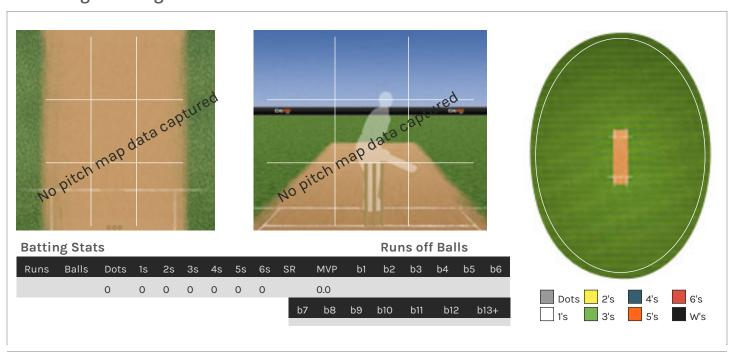
FJM Murray



Team: Eastern Suburbs, Floor Court Eastern Suburbs Premiers Played: 2021-10-30 L/H Batsmen, L/A Bowler Slow Age: 23

1st Innings: Bowling





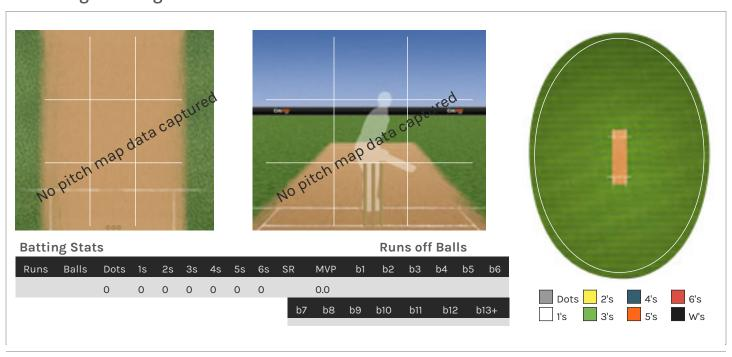
Josh Ormrod

0.33 Pts

Team: Eastern Suburbs, Floor Court Eastern Suburbs Premiers Played: 2021-10-30 R/H Batsmen, R/A Bowler Medium Fast Age: 23

1st Innings: Bowling






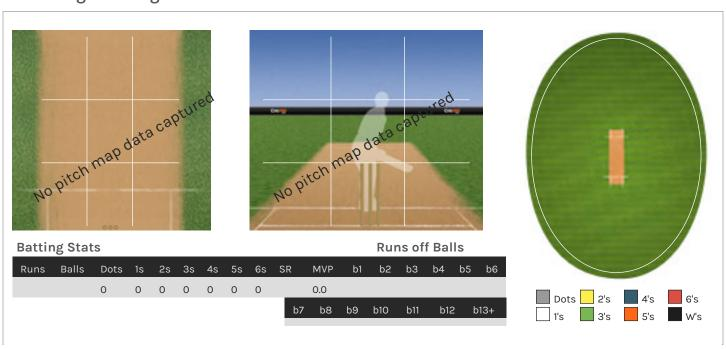
Jed Wiggins

8.69 Pts

Team: Eastern Suburbs, Floor Court Eastern Suburbs Premiers Played: 2021-10-30 R/H Batsmen, R/A Bowler Fast Age: 22

1st Innings: Bowling






Nate Wiggins

-0.01 Pts

Team: Eastern Suburbs, Floor Court Eastern Suburbs Premiers Played: 2021-10-30 R/H Batsmen, R/A Bowler Off Spin Age: 20

1st Innings: Bowling





D Sasikumar

-0.11 Pts

Team: Eastern Suburbs, Floor Court Eastern Suburbs Premiers Played: 2021-10-30 R/H Batsmen, R/A Bowler Off Spin Age: 23

1st Innings: Bowling





| Notes: | | |
|--------|--|--|
| | | |
| | | |
| | | |
| | | |
| | | |
| | | |
| | | |
| | | |
| | | |
| | | |