





Onslow Cricket Club, 1st XI Premier vs Eastern Suburbs, Floor Court Eastern Suburbs Premiers

Match No Result on First Innings

Date: Sat 29 Jan 2022 **Location:** New Zealand - Wellington

Match Type: Pearce & Hazlett Cup 2 Day
Scorer: Catharine Shields

Toss: Eastern Suburbs, Floor Court Eastern Suburbs Premiers won the toss and elected to Bowl

URL: https://www.crichq.com/matches/992045

Onslow Cricket Club, 1st XI Eastern Suburbs, Floor Court Premier Eastern Suburbs Premiers

 Score
 186-10
 Score
 61-2

 Overs
 84.0
 Overs
 16.0

JM Hoskin J Gibson Ethan Jefferson LR Johns * Henry McIntyre LI Georgeson M Conroy Jimad Khan A Hazelton A Leonard Sam Keegan J Logan LA Malthus FJM Murray SB O'Connor * Josh Ormrod TB Robinson D Sasikumar Daniel Rose MJ Tugaga Matthew Scoble Jed Wiggins



Scorecards

1st Innings Bat	tting: Onslow Cricket Club, 1st XI Premier		R	В	4's	6's	SR	
SB O'Connor *	1.1141111	run out (Jed Wiggins/J Gibson)	22	85	1	0	25.88	
JM Hoskin	4211.141//	c LR Johns * b LI Georgeson	14	33	2	0	42.42	
TB Robinson	2122141.4131 .1.141.1162.141111111111	c Josh Ormrod b Jed Wiggins	51	125	4	1	40.8	
Sam Keegan	311.1122.1//	c Josh Ormrod b LI Georgeson	12	27	0	0	44.44	
M Conroy	//	b LI Georgeson	0	5	0	0	0.0	
Ethan Jefferson	1613.21216	c Jed Wiggins b Jed Wiggins	25	81	0	2	30.86	
LA Malthus	1441//	b FJM Murray	10	30	2	0	33.33	
Matthew Scoble	241	not out	12	65	1	0	18.46	
Daniel Rose	4//	c Jed Wiggins b FJM Murray	4	15	1	0	26.67	
Henry McIntyre	3.4.16.424611//	c Josh Ormrod b J Logan	32	38	3	2	84.21	
A Hazelton	!/	lbw b J Logan	0	3	0	0	0.0	
Extras	(w 1, nb 3)		4					
Total	(10 wickets; 84.0 overs)		186				2.21 RPO	
Fall of Wicket: 28-1 (JM Hoskin 13.2 ov), 52-2 (SB O'Connor 26.2 ov), 80-3 (Sam Keegan 36.2 ov), 80-4 (M Conroy 38.1 ov), 119-5 (TB Robinson 52.1 ov), 137-6 (LA Malthus 61.2 ov), 139-7 (Ethan Jefferson 66.2 ov), 146-8 (Daniel Rose 71.3 ov), 186-9 (Henry McIntyre 83.3 ov), 186-10 (A Hazelton 83.6 ov)								

Bowling: Eastern Suburbs, Floor Court Eastern Suburbs	0	М	R	W	EC	AV	EX
A Leonard	5.0	2	6	0	1.20	-	
J Gibson	10.0	1	30	0	3.00	-	
MJ Tugaga	6.0	1	8	0	1.33	-	
LI Georgeson	19.0	3	37	3	1.95	12.33	(nb 2)
Josh Ormrod	5.0	0	17	0	3.40	-	(nb 1)
FJM Murray	23.0	9	60	2	2.61	30.00	
Jed Wiggins	14.0	5	26	2	1.86	13.00	(w 1)
J Logan	2.0	1	2	2	1.00	1.00	

Notes: New Ball at 80.0.

2nd Innings B	R	В	4's	6's	SR				
LI Georgeson	.11	c Sam Keegan b Matthew Scoble	0	1	0	0	0.0		
J Logan	24.143.46.621121.	not out	40	57	3	2	70.18		
Jed Wiggins	4141//	c LA Malthus b Daniel Rose	10	17	2	0	58.82		
J Gibson	4.1.121.11	not out	11	21	1	0	52.38		
Extras			0						
Total	(2 wickets; 16.0 overs)		61				3.81 RPO		
Did Not Bat: LR Johns *, Jimad Khan, A Leonard, FJM Murray, Josh Ormrod, D Sasikumar, MJ Tugaga									
Fall of Wicket: 0-1 (LI Georgeson 0.1 ov), 17-2 (Jed Wiggins 5.2 ov)									

Bowling: Onslow Cricket Club, 1st XI Premier	О	М	R	W	EC	AV	EX
Matthew Scoble	8.0	1	23	1	2.88	23.00	
Daniel Rose	5.0	1	16	1	3.20	16.00	
Henry McIntyre	3.0	0	22	0	7.33	-	

Onslow Cricket Club, 1st XI Premier 186-10	Team Report	Eastern Suburbs, Floor Court Eastern Suburbs Premiers 61-2
Tim Robinson-51(125), Henry McIntyre-32(38), Ethan Jefferson-25(81)	Three highest scores	Jacob Logan-40(57), Jamie Gibson-11(21), Jed Wiggins-10(17)
Matthew Scoble, Henry McIntyre-40(72), Tim Robinson, Ethan Jefferson-39(84), Tim Robinson, Sam Keegan-28(84)	Three highest partnerships	Jacob Logan, Jamie Gibson-44(64), Jacob Logan, Jed Wiggins-17(31), Luke Georgeson, Jacob Logan- 0(31)
22 26.19% of total overs	Maidens faced	2 12.5% of total overs
1 0.2% of total balls	Wides faced	0 0.0% of total balls
3 0.59% of total balls	No Balls faced	0 0.0% of total balls
413 81.46% of total balls	Dot Balls faced	71 73.96% of total balls
58 31.18% of total runs	1s scored	11 18.03% of total runs
13 13.98% of total runs	2s scored	4 13.11% of total runs
4 6.45% of total runs	3s scored	2 9.84% of total runs
14 30.11% of total runs	4s scored	6 39.34% of total runs
0 0.0% of total runs	5s scored	0 0.0% of total runs
5 16.13% of total runs	6s scored	2 19.67% of total runs
34 (84) 18.28% of total runs	Runs scored off 1st ball of over	7 (16) 11.48% of total runs
30 (84) 16.13% of total runs	Runs scored off 2nd ball of over	15 (16) 24.59% of total runs
37 (84) 19.89% of total runs	Runs scored off 3rd ball of over	12 (16) 19.67% of total runs
38 (84) 20.43% of total runs	Runs scored off 4th ball of over	4 (16) 6.56% of total runs
20 (84) 10.75% of total runs	Runs scored off 5th ball of over	16 (16) 26.23% of total runs
23 (84) 12.37% of total runs	Runs scored off 6th ball of over	7 (16) 11.48% of total runs
0 (4) 0.0% of total runs	Runs scored off 7th ball of over	

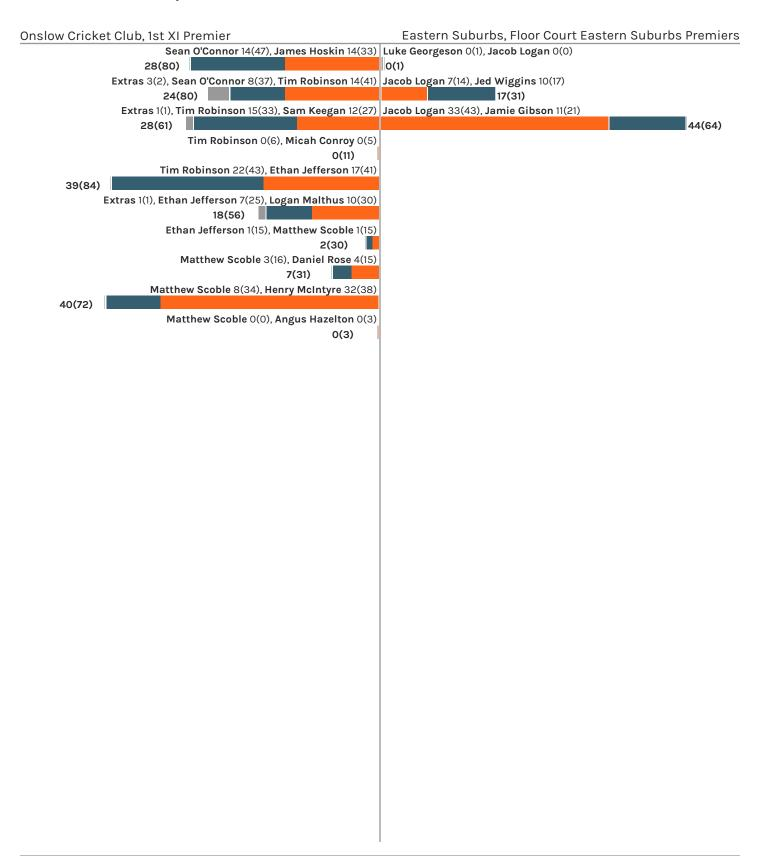


1st Innings - Onslow..., 1st XI Premier

2nd Innings - Eastern Suburbs, Floor Court...



Match Partnerships





Jed Wiggins First Place 8.25 MVP Points

Rank	Playe	r	MVP Points	Team
1	0	Jed Wiggins	8.25	Eastern Suburbs, Floor Court Eastern Suburbs Premiers
2	4	J Logan	8.13	Eastern Suburbs, Floor Court Eastern Suburbs Premiers
3	(2)	LI Georgeson	6.0	Eastern Suburbs, Floor Court Eastern Suburbs Premiers
4		TB Robinson	5.1	Onslow Cricket Club, 1st XI Premier
5	0	Josh Ormrod	4.5	Eastern Suburbs, Floor Court Eastern Suburbs Premiers
6	1	FJM Murray	4.13	Eastern Suburbs, Floor Court Eastern Suburbs Premiers
7	0	Henry McIntyre	3.2	Onslow Cricket Club, 1st XI Premier
8	0	Ethan Jefferson	2.5	Onslow Cricket Club, 1st XI Premier
9		Sam Keegan	2.45	Onslow Cricket Club, 1st XI Premier
10		Matthew Scoble	2.45	Onslow Cricket Club, 1st XI Premier
11	0	J Gibson	2.35	Eastern Suburbs, Floor Court Eastern Suburbs Premiers
12		LA Malthus	2.25	Onslow Cricket Club, 1st XI Premier
13	9	SB O'Connor *	2.2	Onslow Cricket Club, 1st XI Premier
14	8	Daniel Rose	1.65	Onslow Cricket Club, 1st XI Premier
15		JM Hoskin	1.4	Onslow Cricket Club, 1st XI Premier

Rank	Player	MVP Points	Team
16	LR Johns *	1.25	Eastern Suburbs, Floor Court Eastern Suburbs Premiers
17	Jimad Khan	0.0	Eastern Suburbs, Floor Court Eastern Suburbs Premiers
18	A Leonard	0.0	Eastern Suburbs, Floor Court Eastern Suburbs Premiers
19	D Sasikumar	0.0	Eastern Suburbs, Floor Court Eastern Suburbs Premiers
20	MJ Tugaga	0.0	Eastern Suburbs, Floor Court Eastern Suburbs Premiers
21	M Conroy	0.0	Onslow Cricket Club, 1st XI Premier
22	A Hazelton	0.0	Onslow Cricket Club, 1st XI Premier

1st Innings: 186-10 (84.0 Overs)

Bowling: Eastern Suburbs, Floor Court Eastern Suburbs Premiers

Power Play	Over	Runs	Balls	Wicket	RPO	Total	Bowler
	1	1	1.	0	1.0	1	Adam Leonard
	2	1	.1	0	1.0	2	Jamie Gibson
	3	0		0	0.67	2	Adam Leonard
	4	4	4	0	1.5	6	Jamie Gibson
	5	1	1	0	1.4	7	Adam Leonard
	6	5	41	0	2.0	12	Jamie Gibson
	7	0		0	1.71	12	Adam Leonard
	8	2	2	0	1.75	14	Jamie Gibson
	9	4	1111	0	2.0	18	Adam Leonard
	10	2	.11.	0	2.0	20	Jamie Gibson
	11	0		0	1.82	20	Ili Tugaga
	12	4	4	0	2.0	24	Luke Georgeson
	13	4	.211	0	2.15	28	Ili Tugaga
	14	2	. W 2	1	2.14	30	Luke Georgeson
	15	1	1	1	2.07	31	Ili Tugaga
	16	1	1	1	2.0	32	Luke Georgeson
	17	1	1	1	1.94	33	Ili Tugaga
	18	3	.1.nb+2	1	1.98	36	Luke Georgeson
	19	1	1	1	1.95	37	Ili Tugaga
	20	0		1	1.85	37	Luke Georgeson
	21	1	1	1	1.81	38	Ili Tugaga
	22	2	. nb 1	1	1.8	40	Luke Georgeson
	23	0		1	1.74	40	Jamie Gibson
	24	4	22	1	1.83	44	Luke Georgeson
	25	2	2	1	1.84	46	Jamie Gibson
	26	1	.1	1	1.81	47	Josh Ormrod
	27	9	4 W+1 . 4	2	2.07	56	Jamie Gibson
	28	4	3.nb	2	2.13	60	Josh Ormrod
	29	3	111	2	2.17	63	Jamie Gibson
	30	4	.13	2	2.23	67	Josh Ormrod
	31	2	11	2	2.23	69	Jamie Gibson
	32	4	22.	2	2.28	73	Josh Ormrod
	33	3	.11.1.	2	2.3	76	Luke Georgeson
	34	4	4.	2	2.35	80	Josh Ormrod
	35	0		2	2.29	80	Luke Georgeson
	36	0		2	2.22	80	Felix Murray
	37	0	. W	3	2.16	80	Luke Georgeson
	38	0		3	2.11	80	Felix Murray
	39	2	W11	4	2.1	82	Luke Georgeson
	40	1	.1	4	2.08	83	Felix Murray
	41	1	1	4	2.05	84	Luke Georgeson
	42	9	62.1	4	2.21	93	Felix Murray
	43	4	4	4	2.26	97	Luke Georgeson
							9



Power Play	Over	Runs	Balls	Wicket	RPO	Total	Bowler
,	44	6	6	4	2.34	103	Felix Murray
	45	3	.1.11.	4	2.36	106	Luke Georgeson
	46	0		4	2.3	106	Felix Murray
	47	1	1.	4	2.28	107	Luke Georgeson
	48	4	3.1.	4	2.31	111	Felix Murray
	49	3	12	4	2.33	114	Luke Georgeson
	50	1	1.	4	2.3	115	Felix Murray
	51	2	.11	4	2.29	117	Luke Georgeson
	52	2	2	4	2.29	119	Felix Murray
	53	0	W	5	2.25	119	Jed Wiggins
	54	2	11.	5	2.24	121	Felix Murray
	55	4	4	5	2.27	125	Jed Wiggins
	56	0		5	2.23	125	Felix Murray
	57	1	wd	5	2.2	126	Jed Wiggins
	58	6	.6	5	2.28	132	Felix Murray
	59	4	4	5	2.31	136	Jed Wiggins
	60	0		5	2.27	136	Felix Murray
	61	1	1	5	2.25	137	Jed Wiggins
	62	0	. W	6	2.21	137	Felix Murray
	63	0		6	2.17	137	Jed Wiggins
	64	0		6	2.14	137	Felix Murray
	65	0		6	2.11	137	Jed Wiggins
	66	2	11.	6	2.11	139	Felix Murray
	67	0	. W	7	2.07	139	Jed Wiggins
	68	1	1	7	2.06	140	Felix Murray
	69	1	1	7	2.04	141	Jed Wiggins
	70	0		7	2.01	141	Felix Murray
	71	4	4	7	2.04	145	Jed Wiggins
	72	1	1.W	8	2.03	146	Felix Murray
	73	0		8	2.0	146	Jed Wiggins
	74	3	.3	8	2.01	149	Felix Murray
	75	5	.4.1	8	2.05	154	Jed Wiggins
	76	0		8	2.03	154	Felix Murray
	77	2	2	8	2.03	156	Jed Wiggins
	78	10	6.4	8	2.13	166	Felix Murray
	79	4	4	8	2.15	170	Jed Wiggins
	80	12	246	8	2.28	182	Felix Murray
	81	1	1	8	2.26	183	Luke Georgeson
	82	2	11	8	2.26	185	Jacob Logan
	83	1	1	8	2.24	186	Luke Georgeson
	84	0	WW	10	2.21	186	Jacob Logan



2nd Innings: 61-2 (16.0 Overs)

Bowling: Onslow Cricket Club, 1st XI Premier

Power Play	Over	Runs	Balls	Wicket	RPO	Total	Bowler
	1	4	W 4	1	4.0	4	Matthew Scoble
	2	2	2.	1	3.0	6	Daniel Rose
	3	0		1	2.0	6	Matthew Scoble
	4	6	.4.1.1	1	3.0	12	Daniel Rose
	5	5	41	1	3.4	17	Matthew Scoble
	6	0	. W	2	2.83	17	Daniel Rose
	7	4	4.	2	3.0	21	Matthew Scoble
	8	5	4.1.	2	3.25	26	Daniel Rose
	9	4	.13	2	3.33	30	Matthew Scoble
	10	16	.46.6.	2	4.6	46	Henry McIntyre
	11	3	21.	2	4.45	49	Matthew Scoble
	12	4	.121	2	4.42	53	Henry McIntyre
	13	1	1	2	4.15	54	Matthew Scoble
	14	2	2	2	4.0	56	Henry McIntyre
	15	2	11	2	3.87	58	Matthew Scoble
	16	3	3	2	3.81	61	Daniel Rose
	17	0			3.81	61	




JM Hoskin

1.4 Pts

Team: Onslow Cricket Club. 1st XI Premier Played: 2022-01-29 R/H Batsmen, Wicket-keeper, R/A Bowler Medium Fast Age: 18

1st Innings: Batting






2


Ethan Jefferson

Team: Onslow Cricket Club, 1st XI Premier Played: 2022-01-29 R/H Batsmen, R/A Bowler Medium Age: 4



1st Innings: Batting

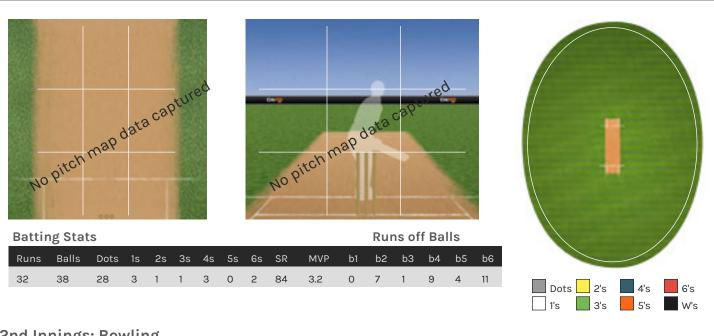




Henry McIntyre Team: Onslow Cricket Club, 1st XI Premier Played: 2022-01-29 Age: 17



1st Innings: Batting








M Conroy

Team: Onslow Cricket Club, 1st XI Premier Played: 2022-01-29 R/H Batsmen, R/A Bowler Off Spin Age: 20

1st Innings: Batting



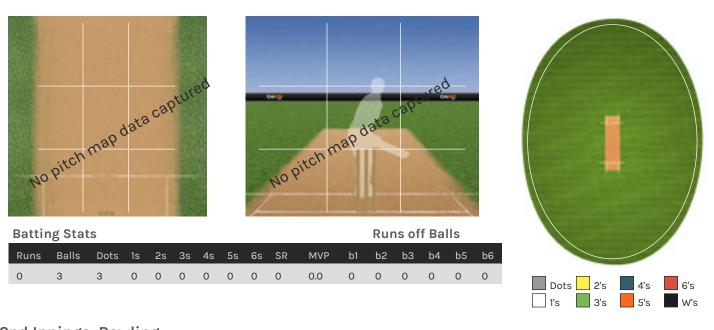





A Hazelton

Team: Onslow Cricket Club, 1st XI Premier Played: 2022-01-29 R/H Batsmen, R/A Bowler Fast Age: 21

1st Innings: Batting








Sam Keegan

Team: Onslow Cricket Club, 1st XI Premier Played: 2022-01-29 R/H Batsmen, R/A Bowler Slow Age: 27



1st Innings: Batting








LA Malthus

Team: Onslow Cricket Club, 1st XI Premier Played: 2022-01-29 R/H Batsmen, R/A Bowler Medium Age: 20



1st Innings: Batting





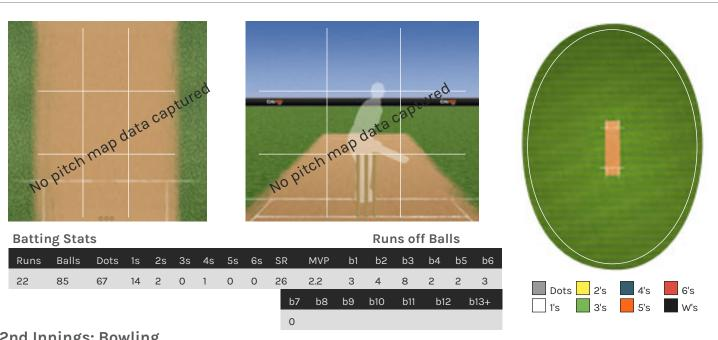


SB O'Connor *

Team: Onslow Cricket Club, 1st XI Premier Played: 2022-01-29 L/H Batsmen, R/A Bowler Off Spin Age: 28



1st Innings: Batting





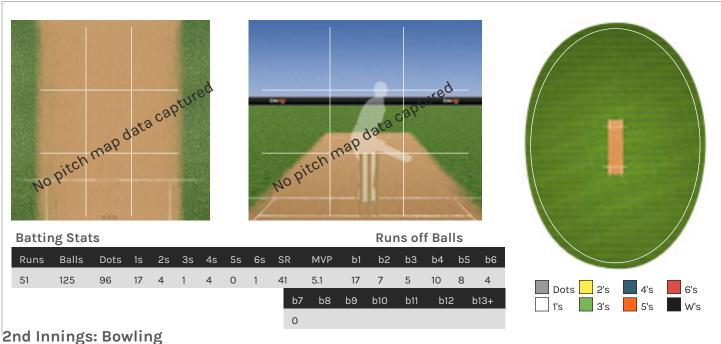


TB Robinson

Team: Onslow Cricket Club. 1st XI Premier Played: 2022-01-29 R/H Batsmen, R/A Bowler Medium Fast Age: 19



1st Innings: Batting








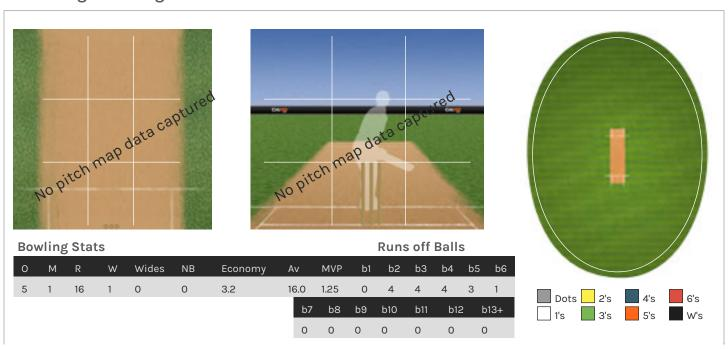
Daniel Rose

Team: Onslow Cricket Club, 1st XI Premier Played: 2022-01-29 R/H Batsmen, R/A Bowler Medium Fast Age: 25



1st Innings: Batting








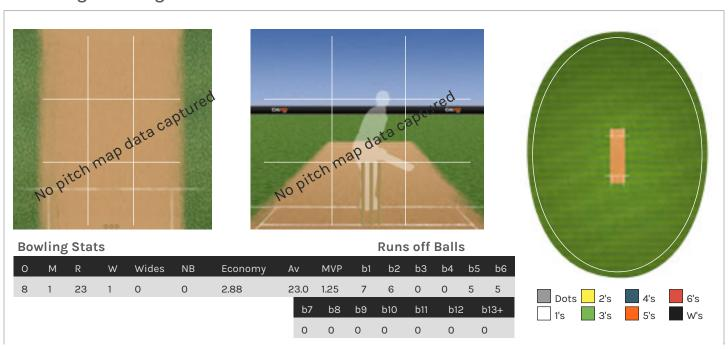
Matthew Scoble

Team: Onslow Cricket Club, 1st XI Premier Played: 2022-01-29 R/H Batsmen, R/A Bowler Fast Age: 19



1st Innings: Batting



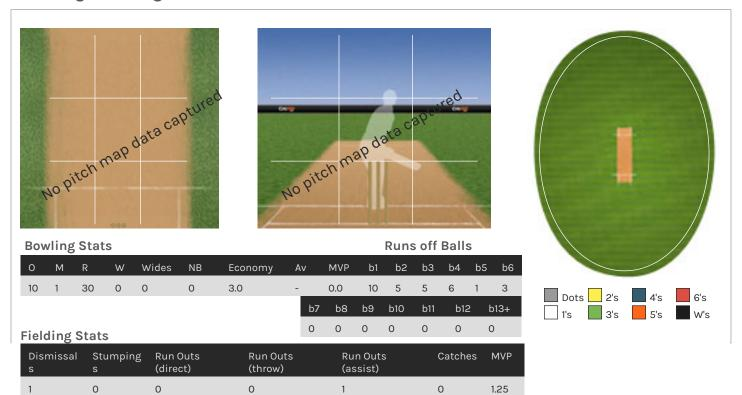


J Gibson

2.35 Pts

Team: Eastern Suburbs, Floor Court Eastern Suburbs Premiers Played: 2022-01-29 R/H Batsmen, R/A Bowler Medium Fast Age: 28

1st Innings: Bowling





LR Johns *

Team: Eastern Suburbs, Floor Court Eastern Suburbs Premiers Played: 2022-01-29

1.25 Pts

R/H Batsmen, Wicket-keeper, Chinaman Age: 25

1st Innings: Bowling



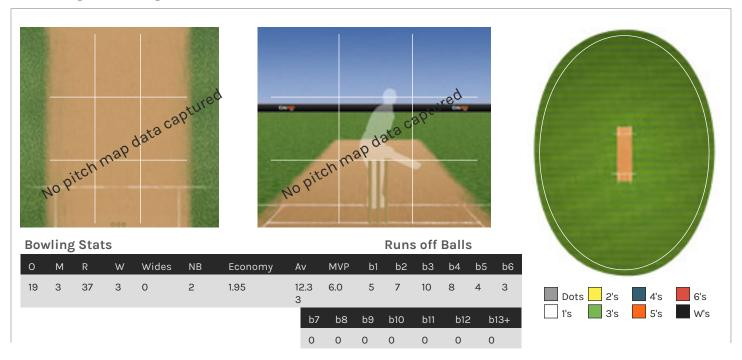


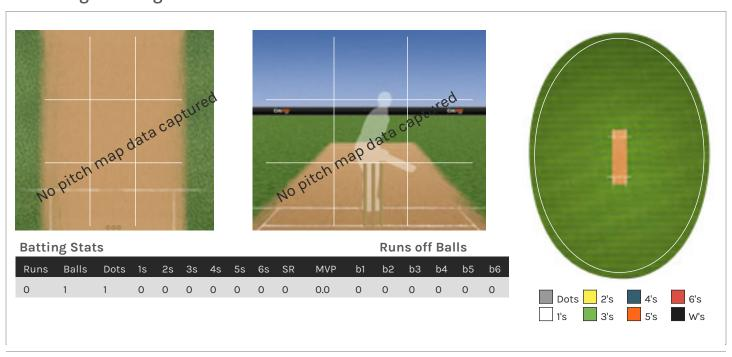
LI Georgeson

6.0 Pts

Team: Eastern Suburbs, Floor Court Eastern Suburbs Premiers Played: 2022-01-29 L/H Batsmen, R/A Bowler Fast Age: 22

1st Innings: Bowling





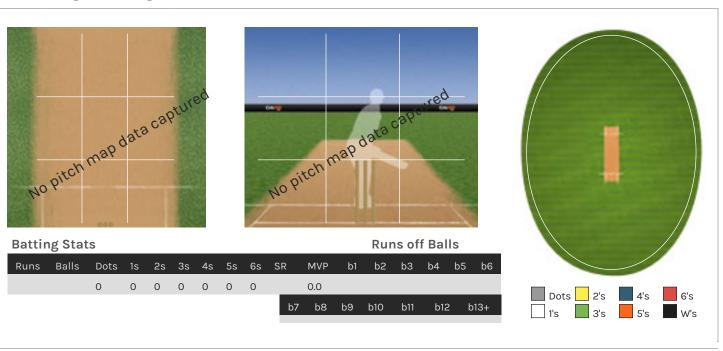
(2)

Jimad Khan

Team: Eastern Suburbs, Floor Court Eastern Suburbs Premiers Played: 2022-01-29 R/H Batsmen, R/A Bowler Age: 37

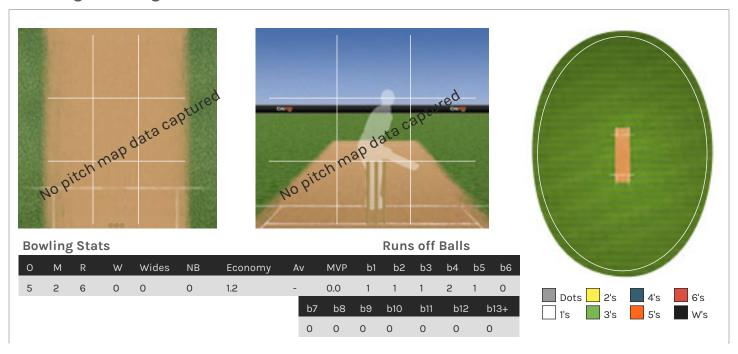
1st Innings: Bowling

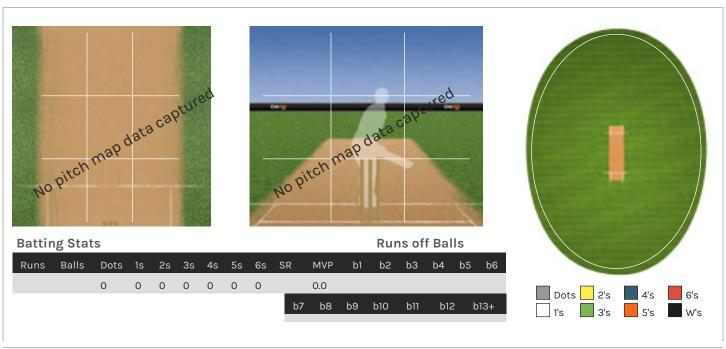




A Leonard Team: Eastern Suburbs, Floor Court Eastern Suburbs Premiers Played: 2022-01-29 R/H Batsmen, R/A Bowler Fast Age: 25

1st Innings: Bowling





J Logan

8.13 Pts

Team: Eastern Suburbs, Floor Court Eastern Suburbs Premiers Played: 2022-01-29 R/H Batsmen, L/A Bowler Orthodox Age: 21

1st Innings: Bowling





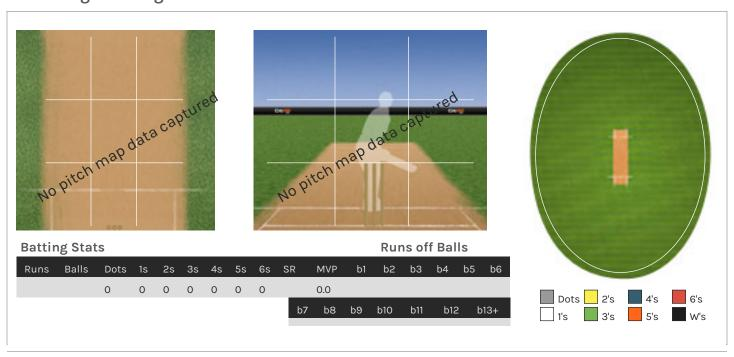
FJM Murray

4.13 Pts

Team: Eastern Suburbs, Floor Court Eastern Suburbs Premiers Played: 2022-01-29 L/H Batsmen, L/A Bowler Slow Age: 23

1st Innings: Bowling






Josh Ormrod

4.5 Pts

Team: Eastern Suburbs, Floor Court Eastern Suburbs Premiers Played: 2022-01-29 R/H Batsmen, R/A Bowler Medium Fast Age: 23

1st Innings: Bowling






8

D Sasikumar

Team: Eastern Suburbs, Floor Court Eastern Suburbs Premiers Played: 2022-01-29 R/H Batsmen, R/A Bowler Off Spin Age: 23

1st Innings: Bowling






C. Sing

MJ Tugaga

Team: Eastern Suburbs, Floor Court Eastern Suburbs Premiers Played: 2022-01-29 L/H Batsmen, R/A Bowler Medium Fast Age: 32

1st Innings: Bowling



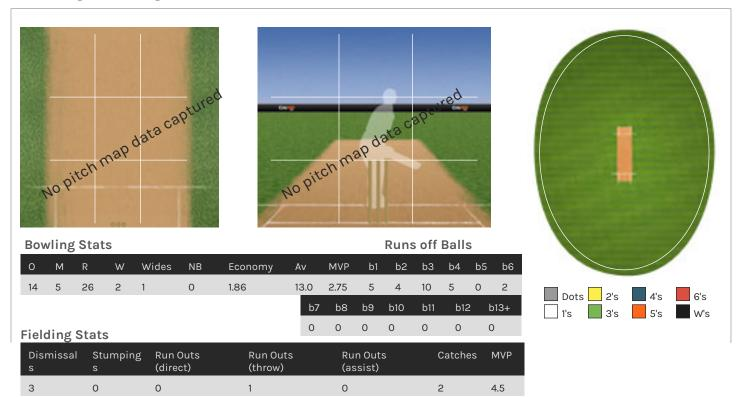


Jed Wiggins

8.25 Pts

Team: Eastern Suburbs, Floor Court Eastern Suburbs Premiers Played: 2022-01-29 R/H Batsmen, R/A Bowler Fast Age: 22

1st Innings: Bowling





Notes:		