





Eastern Suburbs, Floor Court Eastern Suburbs Premiers vs Upper Hutt United Cricket Club, NZCIS Premier

Eastern Suburbs, Floor Court Eastern Suburbs Premiers - Won by 45 runs (D/L method)

Date: Sat 12 Mar 2022 Location: New Zealand - Wellington Match Type: 50 Over Match Scorer: Catharine Shields Toss: Eastern Suburbs, Floor Court Eastern Suburbs Premiers won the toss and elected to Bat URL: https://www.crichq.com/matches/1010716

	Eastern Suburbs, Floor Court Eastern Suburbs Premiers		Upper Hutt United Cricket Club, NZCIS Premier
Score	203-7	Score	158-9
Overs	33.0	Overs	31.0
	J Gibson		TR Turner
	LI Georgeson		Tom Brooks
	LR Johns *		SS CHOUDHARY
	Jimad Khan		TA Jones
	A Leonard		CR McLachlan
	J Logan		OR Newton
	FJM Murray		B Patel
	Josh Ormrod		TA Simpson
	D Sasikumar		N Singh
	Jed Wiggins		MJ Taylor *
	Nate Wiggins		CDM Wilson
	FJ Colson		



Scorecards

1st Innings Ba	tting: Eastern Suburbs, Floor Court Easter	n Suburbs Premiers	R	В	4's	6's	SR
LI Georgeson	1246.1121.//	c CR McLachlan b CDM Wilson	19	32	1	1	59.38
LR Johns *	44.4.4//	b OR Newton	16	12	4	0	133.33
Jed Wiggins	2//	c CR McLachlan b TA Simpson	2	11	0	0	18.18
J Gibson	142.5141.11111.11166211.1111.44 2.111.//	c N Singh b B Patel	60	61	4	2	98.36
FJ Colson	14242111121.114211111441.//	lbw b TA Jones	42	44	5	0	95.45
Jimad Khan	.1121411121.4121	not out	24	24	2	0	100.0
D Sasikumar	1.41111.211.//	c CDM Wilson b B Patel	13	12	1	0	108.33
Nate Wiggins	.11//	run out (TR Turner)	2	5	0	0	40.0
Extras	(w 15, nb 3, b 1, lb 6)		25				
Total	(7 wickets; 33.0 overs)		203				6.15 RPO

Did Not Bat: A Leonard, J Logan, FJM Murray, Josh Ormrod

Fall of Wicket: 25-1 (LR Johns 4.5 ov), 37-2 (Jed Wiggins 7.6 ov), 40-3 (LI Georgeson 9.1 ov), 145-4 (FJ Colson 23.6 ov), 162-5 (J Gibson 26.6 ov), 190-6 (D Sasikumar 31.1 ov), 203-7 (Nate Wiggins 32.6 ov)

Bowling: Upper Hutt United Cricket Club, NZCIS Premier	0	М	R	W	EC	AV	EX
OR Newton	3.0	0	18	1	6.00	18.00	(w 1)
TA Simpson	6.0	0	30	1	5.00	30.00	(w 1)
TR Turner	7.0	0	48	0	6.86	-	(w 3, nb 1)
CDM Wilson	7.0	0	49	1	7.00	49.00	(w 8, nb 1)
B Patel	7.0	0	26	2	3.71	13.00	(w 1)
SS CHOUDHARY	1.0	0	9	0	9.00	-	(nb 1)
TA Jones	2.0	0	16	1	8.00	16.00	(w 1)

2nd Inningel D	atting: Upper Hutt United Cricket Club, NZ	CIS Premier	R	В	4's	6's	SR
	atting. Opper nutt onited cheket club, NZ		Γ	D	45	05	SK
B Patel	11.2412142.116//	c LR Johns * b Jed Wiggins	26	36	2	1	72.22
TA Jones	1.1112.24.4.41.1//	c A Leonard b LI Georgeson	22	31	3	0	70.97
SS CHOUDHARY	2.4.111.1.11.3161.11.4.11.41.121111. 11//	run out (Jimad Khan)	45	53	3	1	84.91
CR McLachlan	414.1.1.11411//	c Jimad Khan b FJM Murray	19	21	3	0	90.48
MJ Taylor *	1661.//	c Jimad Khan b FJM Murray	14	7	0	2	200.0
CDM Wilson	1//	b FJM Murray	1	8	0	0	12.5
N Singh	144.11.1//	c J Gibson b Nate Wiggins	12	12	2	0	100.0
OR Newton	1//	st LR Johns * b Nate Wiggins	1	3	0	0	33.33
Tom Brooks	4111//	c Nate Wiggins b Nate Wiggins	7	6	1	0	116.67
TA Simpson	14.11	not out	7	9	1	0	77.78
TR Turner		not out	0	0	0	0	-
Extras	(w 3, b 1)		4				
Total	(9 wickets; 31.0 overs)		158				5.10 RPO
Eall of Winkers 42.1 (TA Japan 9.6 av.) EE 2 (P. Datal 12.2 av.) 82.2 (CP. Maj pablan 17.5 av.) 104.4 (M. Taylor 19.5 av.) 107.5 (CP.M. Wilson 21.6 av.) 142.6 (SS.C.HOUDHADY							

Fall of Wicket: 42-1 (TA Jones 9.6 ov), 55-2 (B Patel 12.3 ov), 82-3 (CR McLachlan 17.5 ov), 104-4 (MJ Taylor 19.5 ov), 107-5 (CDM Wilson 21.6 ov), 142-6 (SS CHOUDHARY 27.5 ov), 144-7 (N Singh 28.2 ov), 144-8 (OR Newton 28.3 ov), 157-9 (Tom Brooks 30.2 ov)

Bowling: Eastern Suburbs, Floor Court Eastern Suburbs	0	М	R	W	EC	AV	EX
A Leonard	7.0	0	31	0	4.43	-	(w 3)
J Gibson	4.0	0	20	0	5.00	-	
LI Georgeson	3.0	0	14	1	4.67	14.00	
FJM Murray	7.0	0	40	3	5.71	13.33	
Jed Wiggins	7.0	0	40	1	5.71	40.00	
Nate Wiggins	3.0	0	12	3	4.00	4.00	

Eastern Suburbs, Floor Court Eastern Suburbs Premiers 203-7	Team Report	Upper Hutt United Cricket Club, NZCIS Premier 158-9
Jamie Gibson-60(61), Fraser Colson-42(44), Jimad Khan-24(24)	Three highest scores	SHIVANG CHOUDHARY-45(53), Bhavik Patel- 26(36), Thomas Jones-22(31)
Jamie Gibson, Fraser Colson-105(96), Jimad Khan, Dilakshan Sasikumar-28(27), Luke Georgeson, Lauchie Johns-25(27)	Three highest partnerships	Bhavik Patel, Thomas Jones-42(60), SHIVANG CHOUDHARY, Navroz Singh-35(38), SHIVANG CHOUDHARY, Callum McLachlan-27(38)
0 0.0% of total overs	Maidens faced	0 0.0% of total overs
11 5.47% of total balls	Wides faced	3 1.61% of total balls
3 1.49% of total balls	No Balls faced	0 0.0% of total balls
107 53.23% of total balls	Dot Balls faced	106 56.99% of total balls
59 29.06% of total runs	1s scored	53 33.54% of total runs
14 13.79% of total runs	2s scored	7 8.86% of total runs
0 0.0% of total runs	3s scored	1 1.9% of total runs
17 33.5% of total runs	4s scored	15 37.97% of total runs
1 2.46% of total runs	5s scored	0 0.0% of total runs
3 8.87% of total runs	6s scored	4 15.19% of total runs
32 (33) 15.76% of total runs	Runs scored off 1st ball of over	15 (31) 9.49% of total runs
33 (33) 16.26% of total runs	Runs scored off 2nd ball of over	32 (31) 20.25% of total runs
25 (33) 12.32% of total runs	Runs scored off 3rd ball of over	30 (31) 18.99% of total runs
25 (33) 12.32% of total runs	Runs scored off 4th ball of over	34 (31) 21.52% of total runs
23 (33) 11.33% of total runs	Runs scored off 5th ball of over	18 (31) 11.39% of total runs
30 (33) 14.78% of total runs	Runs scored off 6th ball of over	22 (31) 13.92% of total runs
10 (14) 4.93% of total runs	Runs scored off 7th ball of over	0 (1) 0.0% of total runs
	Runs scored off 8th ball of over	2 (1) 1.27% of total runs
	Runs scored off 9th ball of over	1 (1) 0.63% of total runs

eric 😳

1st Innings - Eastern Suburbs, Floor Court...

2nd Innings - Upper Hutt..., NZCIS Premier



Eastern Suburbs, Floor Court Eastern Suburbs Premiers Upper Hutt United Cricket Club, NZCIS Premier

Match Partnerships

eric 😳

Eastern Suburbs, Floor Court Eastern Suburbs Premiers	Upper Hutt United Cricket Club, NZCIS Premier
Extras 2(2), Luke Georgeson 7(17), Lauchie Johns 16(12)	
25(31)	
Extras 2(1), Luke Georgeson 9(8), Jed Wiggins 2(11) 12(20)	Bhavik Patel 6(7), SHIVANG CHOUDHARY 7(8)
	SHIVANG CHOUDHARY 8(11), Callum McLachlan 19(21) 27(32)
Extras 17(8), Jamie Gibson 47(46), Fraser Colson 42(43)	
Extras 2(2), Jamie Gibson 13(13), Jimad Khan 2(5) 17(19)	SHIVANG CHOUDHARY 2(5), Charlie Wilson 1(8) 3(13)
Extras 2(2), Jimad Khan 13(13), Dilakshan Sasikumar 13(12) 28(27)	SHIVANG CHOUDHARY 20(24), Navroz Singh 12(11), Extras 3(3) 35(38)
Extras 2(2), Jimad Khan 9(6), Nate Wiggins 2(5) 13(12)	Navroz Singh 0(1), Ollie Newton 1(2), Extras 1(1) 2(3)
	Ollie Newton 0(1), Tom Brooks 0(0)
	0(1) Tom Brooks 7(6), Tyler Simpson 6(5)
	13(11)
	Tyler Simpson 1(4), Thijs Turner 0(0)
	1(4)



Jimad Khan First Place

8.54 MVP Points

1Image of the state	Rank	Player	MVP Points	Team
Lithow Suburbs Premiers 3 Mini FJM Murray 6.74 Eastern Suburbs, Floor Court Eastern Suburbs, Promiers 4 S Nate Wiggins 6.23 Eastern Suburbs, Floor Court Eastern Suburbs, Premiers 5 Mini B Patal 6.19 Upper Hutt United Cricket Club, NZCIS 6 S S CHOUDHARY 5.04 Upper Hutt United Cricket Club, NZCIS 7 S S CHOUDHARY 6.49 Eastern Suburbs, Floor Court Eastern Suburbs Premiers 8 S IR Johns* 4.82 Eastern Suburbs, Floor Court Eastern Suburbs Premiers 10 Mini S TA Jones 4.25 Upper Hutt United Cricket Club, NZCIS 11 Mini S R Newton 2.93 Upper Hutt United Cricket Club, NZCIS 12 Mini S R Newton 2.83 Upper Hutt United Cricket Club, NZCIS 13 Mini S N Singh 2.57 Upper Hutt United Cricket Club, NZCIS 14 Min Singh 2.4 Eastern Suburbs, Floor Court Eastern	1	Jimad Khan	8.54	
Nate Wiggins Suburbs Premiers 4 A A Suburbs Premiers 5 Image: A and the	2	J Gibson	8.24	
Suburbs Premiers Suburbs Premiers Solutions B Patel G.19 Upper Hutt United Cricket Club, NZCIS G Image: CR McLachlan S.58 Upper Hutt United Cricket Club, NZCIS 7 Image: CR McLachlan S.58 Upper Hutt United Cricket Club, NZCIS 7 Image: CR McLachlan S.58 Upper Hutt United Cricket Club, NZCIS 8 Image: CR McLachlan S.58 Upper Hutt United Cricket Club, NZCIS 8 Image: CR McLachlan 4.82 Eastern Suburbs, Floor Court Eastern 9 Image: Closon 4.49 Eastern Suburbs, Floor Court Eastern 9 Image: Closon 4.49 Eastern Suburbs, Floor Court Eastern 10 Image: Closon 4.49 Eastern Suburbs, Floor Court Eastern 11 Image: Closon 2.97 Upper Hutt United Cricket Club, NZCIS 12 Image: Closon 2.93 Upper Hutt United Cricket Club, NZCIS 13 Image: Closon Image: Closon 2.68 Upper Hutt United Cricket Club, NZCIS 14 Image: Closon Image: Closon 2.4 Eastern Suburbs, Floor Court Eastern	3	FJM Murray	6.74	
Premier 6 Image: CR McLachlan 5.58 Upper Hutt United Cricket Club, NZCIS 7 Image: SS CHOUDHARY 5.04 Upper Hutt United Cricket Club, NZCIS 8 Image: Comparison of the state	4	Nate Wiggins	6.23	
Image: Construct of the second of the sec	5	B Patel	6.19	
Image: Constraint of the sector of the se	6	CR McLachlan	5.58	
Image: Suburbs Premiers Suburbs Premiers 9 Image: FJ Colson 4.49 Eastern Suburbs, Floor Court Eastern Suburbs, Promiers 10 Image: TA Jones 4.25 Upper Hutt United Cricket Club, NZCIS Premier 11 Image: TA Simpson 2.97 Upper Hutt United Cricket Club, NZCIS Premier 12 Image: TR Turner 2.93 Upper Hutt United Cricket Club, NZCIS Premier 13 Image: TR Turner 2.68 Upper Hutt United Cricket Club, NZCIS Premier 14 Image: TR Turner 2.57 Upper Hutt United Cricket Club, NZCIS Premier 15 Image: Li Georgeson 2.4 Eastern Suburbs, Floor Court Eastern	7	SS CHOUDHARY	5.04	
9 Image: Antiper antiperantiper antiper antiper antiper antiper antiper antiper	8	LR Johns *	4.82	
Premier11Image: Comparison of the symptotic	9	FJ Colson	4.49	
Image:	10	TA Jones	4.25	
Image: Premier 13 Image: Comparison of the system of the	11	TA Simpson	2.97	
Premier 14 N Singh 15 LI Georgeson 2.4 Premier Premier	12	OR Newton	2.93	
Premier 15 LI Georgeson 2.4 Eastern Suburbs, Floor Court Eastern	13	C TR Turner	2.68	
	14	N Singh	2.57	
	15	LI Georgeson	2.4	

Rank	Player	MVP Points	Team
16	CDM Wilson	2.04	Upper Hutt United Cricket Club, NZCIS Premier
17	MJ Taylor *	1.88	Upper Hutt United Cricket Club, NZCIS Premier
18	A Leonard	1.53	Eastern Suburbs, Floor Court Eastern Suburbs Premiers
19	D Sasikumar	1.34	Eastern Suburbs, Floor Court Eastern Suburbs Premiers
20	Tom Brooks	0.82	Upper Hutt United Cricket Club, NZCIS Premier
21	Jed Wiggins	0.63	Eastern Suburbs, Floor Court Eastern Suburbs Premiers
22	J Logan	0.0	Eastern Suburbs, Floor Court Eastern Suburbs Premiers
23	Josh Ormrod	0.0	Eastern Suburbs, Floor Court Eastern Suburbs Premiers

1st Innings: 203-7 (33.0 Overs)

Bowling: Upper Hutt United Cricket Club, NZCIS Premier

Bowning. U	pper nut		GHCKEL GIUD, NZ				
Power Play	Over	Runs	Balls	Wicket	RPO	Total	Bowler
	1	2	.wd1.	0	1.71	2	Ollie Newton
	2	6	24	0	4.0	8	Tyler Simpson
	3	12	44.4	0	6.67	20	Ollie Newton
	4	1	. wd	0	5.04	21	Tyler Simpson
	5	4	.4W.	1	5.0	25	Ollie Newton
	6	7	6.1	1	5.33	32	Tyler Simpson
	7	4	nb+2 2	1	5.02	36	Thijs Turner
	8	1	1 W	2	4.63	37	Tyler Simpson
	9	3	21.	2	4.44	40	Thijs Turner
	10	6	W.wd+41	3	4.52	46	Charlie Wilson
	11	7	4 2 wd .	3	4.75	53	Thijs Turner
	12	7	142.	3	5.0	60	Charlie Wilson
	13	11	42.5	3	5.46	71	Thijs Turner
	14	2	11	3	5.21	73	Bhavik Patel
	15	6	141	3	5.27	79	Charlie Wilson
	16	3	.111	3	5.13	82	Bhavik Patel
	17	7	nb+21121	3	5.18	89	Charlie Wilson
	18	3	.11lb+1	3	5.11	92	Bhavik Patel
	19	13	114 nb lb+5 2	3	5.48	105	SHIVANG CHOUDHARY
	20	6	.1111 wd 1	3	5.5	111	Bhavik Patel
	21	13	66.wd.	3	5.86	124	Thijs Turner
	22	4	1.21	3	5.82	128	Thomas Jones
	23	5	11.111	3	5.78	133	Thijs Turner
	24	12	14411 wd W	4	6.0	145	Thomas Jones
	25	8	.44	4	6.12	153	Bhavik Patel
	26	5	.1.wd2.1	4	6.04	158	Thijs Turner
	27	4	1.by+111W	5	6.0	162	Bhavik Patel
	28	6	11.4	5	6.0	168	Tyler Simpson
	29	5	.wd211	5	5.93	173	Charlie Wilson
	30	9	141111	5	6.07	182	Tyler Simpson
	31	8	. 2 wd 1112	5	6.1	190	Charlie Wilson
	32	3	W1.1lb+1.	6	6.03	193	Bhavik Patel
	33	10	4 wd 1.12 W+1	7	6.12	203	Charlie Wilson



2nd Innings: 158-9 (31.0 Overs)

eric 💿

Bowling: Eastern Suburbs, Floor Court Eastern Suburbs Premiers

Downing. Lo	1310 1 1 30	54153,11		moubur		5	
Power Play	Over	Runs	Balls	Wicket	RPO	Total	Bowler
	1	1	1	0	1.0	1	Adam Leonard
	2	2	1.1	0	1.5	3	Jamie Gibson
	3	3	.1.2	0	2.0	6	Adam Leonard
	4	6	141.	0	3.0	12	Jamie Gibson
	5	4	211.	0	3.2	16	Adam Leonard
	6	4	2.2	0	3.33	20	Luke Georgeson
	7	6	.42.	0	3.71	26	Adam Leonard
	8	8	4.4	0	4.25	34	Luke Georgeson
	9	6	1.41	0	4.44	40	Jamie Gibson
	10	2	.1.1.W	1	4.2	42	Luke Georgeson
	11	6	2.4	1	4.36	48	Jamie Gibson
	12	6	6	1	4.5	54	Felix Murray
	13	5	.1W4	2	4.54	59	Jed Wiggins
	14	3	1.11	2	4.43	62	Felix Murray
	15	6	.14.1.	2	4.53	68	Jed Wiggins
	16	3	.111	2	4.44	71	Felix Murray
	17	7	1141	2	4.59	78	Jed Wiggins
	18	4	1.3.W.	3	4.56	82	Felix Murray
	19	8	1.16	3	4.74	90	Jed Wiggins
	20	14	6611W.	4	5.2	104	Felix Murray
	21	2	11	4	5.05	106	Jed Wiggins
	22	1	1W	5	4.86	107	Felix Murray
	23	7	.4.111	5	4.96	114	Jed Wiggins
	24	9	.414	5	5.13	123	Felix Murray
	25	5	.14.	5	5.12	128	Jed Wiggins
	26	6	wd wd wd 2 1	5	5.06	134	Adam Leonard
	27	5	11111.	5	5.15	139	Nate Wiggins
	28	4	.111W1	6	5.11	143	Adam Leonard
	29	7	by+1 W W 1 4 1	8	5.17	150	Nate Wiggins
	30	7	14.11.	8	5.23	157	Adam Leonard
	31	1	. W 1	9	5.1	158	Nate Wiggins




J Gibson

Team: Eastern Suburbs, Floor Court Eastern Suburbs Premiers Played: 2022-03-12 R/H Batsmen, R/A Bowler Medium Fast Age: 28



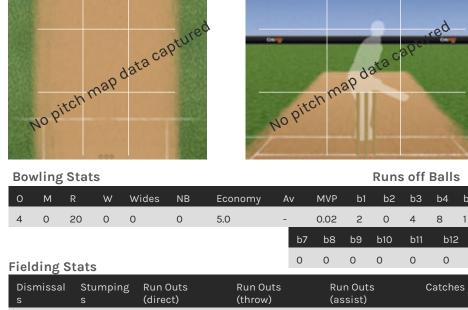
1st Innings: Batting


eric 🙆



page	12	of	36
P~8~		<u> </u>	~ ~

			000		10000	-			_	-	1	1.17		
Bov	vling	Stat	S							Runs	s off	Balls	\$	
0	М	R	W	Wides	NB	Economy	Av	MVP	b1	b2	b3	b4	b5	b6
4	0	20	0	0	0	5.0	-	0.02	2	0	4	8	1	5
							b	7 b8	b9	b10	b11	b12	2 k	o13+
Field	ding	State	\$				0	0	0	0	0	0	()
Dis s	nissa	l Sti s	umpir	ng Run ((dire		Run Ou (throw)			ın Out ssist)	S	(Catche	es	MVP
1		0		0		0		0			1			1.25





red

2nd Innings: Bowling

eric 😳

60	61	30	2 0	3	0	4	1	2	98	6	6.97	11	10	12	12	4	9
										b7	b8	b9	b10	b1	1	b12	b13+
										2							

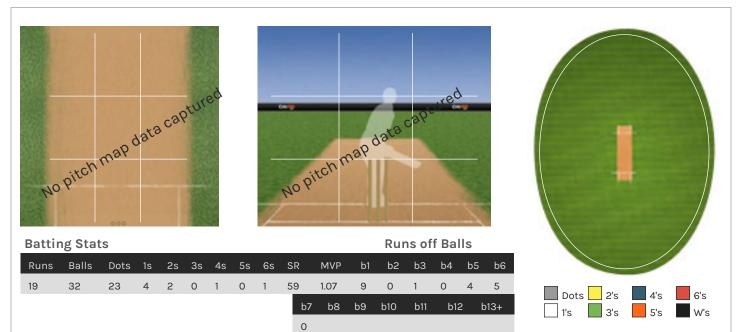


LI Georgeson

Team: Eastern Suburbs, Floor Court Eastern Suburbs Premiers Played: 2022-03-12 L/H Batsmen, R/A Bowler Fast Age: 22



1st Innings: Batting



2nd Innings: Bowling



W

1

Wides

0

NB

0

4.67

14.0

b7

0 0

1.33

b8



Runs off Balls Economy Av MVP b1 b2 b3 b4 b5

0

0

0 1

b9

0 0


0

0

6

7

0







3

0

14

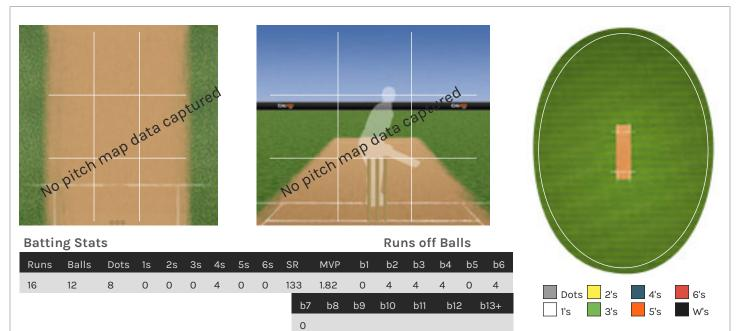


LR Johns *

Team: Eastern Suburbs, Floor Court Eastern Suburbs Premiers Played: 2022-03-12 R/H Batsmen, Wicket-keeper, Chinaman Age: 25



1st Innings: Batting



2nd Innings: Bowling



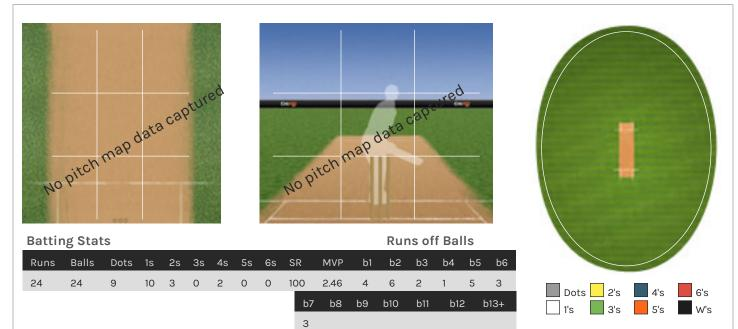


Jimad Khan

Team: Eastern Suburbs, Floor Court Eastern Suburbs Premiers Played: 2022-03-12 R/H Batsmen, R/A Bowler Age: 37



1st Innings: Batting



2nd Innings: Bowling

eric 🙆






A Leonard

Team: Eastern Suburbs, Floor Court Eastern Suburbs Premiers Played: 2022-03-12 R/H Batsmen, R/A Bowler Fast Age: 25




1st Innings: Batting




2nd Innings: Bowling





Bow	Bowling Stats Runs off Balls														
0	М	R	W	Wides	NB	Economy	Av	MVP	b1	b2	b3	b4	b5	b6	
7	0	31	0	3	0	4.43	-	0.28	4	11	2	5	4	1	
							b7	7 b8	b9	b10	b11	b12	2	b13+	
Field	ling	State	5				1	2	1	0	0	0	(C	
	nissa		umpir	ng Run (dire	Outs ct)	Run Ou (throw)			ın Out ssist)	S	(Catch	es	MVP	
1		0		0		0		0			1			125	



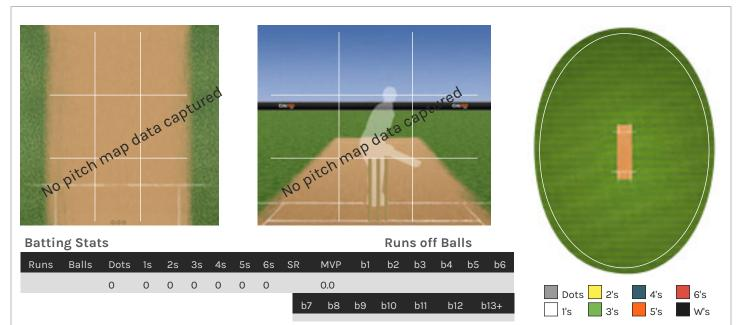





J Logan

Team: Eastern Suburbs, Floor Court Eastern Suburbs Premiers Played: 2022-03-12 R/H Batsmen, L/A Bowler Orthodox Age: 21

1st Innings: Batting



2nd Innings: Bowling






FJM Murray

Team: Eastern Suburbs, Floor Court Eastern Suburbs Premiers Played: 2022-03-12 L/H Batsmen, L/A Bowler Slow Age: 23

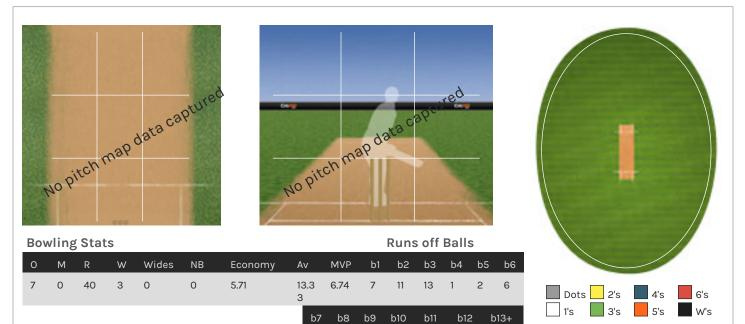


1st Innings: Batting



2nd Innings: Bowling

eric 🙆



0

0

0 0

0

0


0



Josh Ormrod


Team: Eastern Suburbs, Floor Court Eastern Suburbs Premiers Played: 2022-03-12 R/H Batsmen, R/A Bowler Medium Fast Age: 23

1st Innings: Batting



2nd Innings: Bowling

eric 🙆



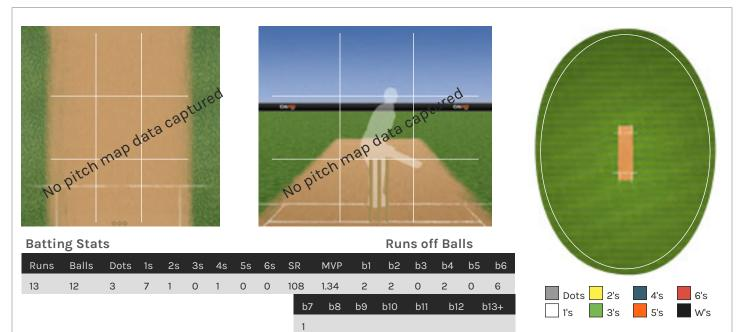


D Sasikumar


Team: Eastern Suburbs, Floor Court Eastern Suburbs Premiers Played: 2022-03-12 R/H Batsmen, R/A Bowler Off Spin Age: 23



1st Innings: Batting



2nd Innings: Bowling



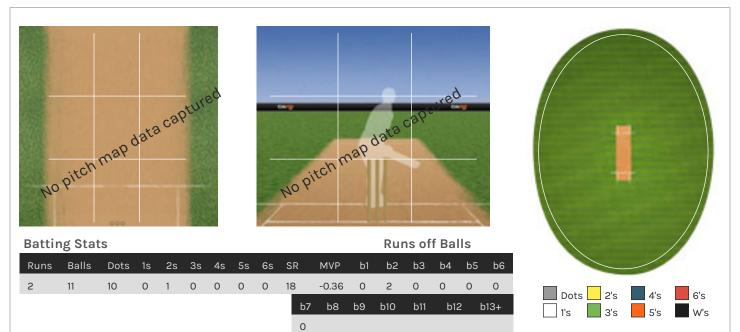


Jed Wiggins

Team: Eastern Suburbs, Floor Court Eastern Suburbs Premiers Played: 2022-03-12 R/H Batsmen, R/A Bowler Fast Age: 22



1st Innings: Batting




2nd Innings: Bowling




W

1

0





2

0

Runs off Balls Wides MVP b2 b3 NB b1 Economy 0 40.0 0.99 12 5.71 2 8 10 6

b8

b9

0 0 0

0

b7

0 0



Bowling Stats

40

0

7



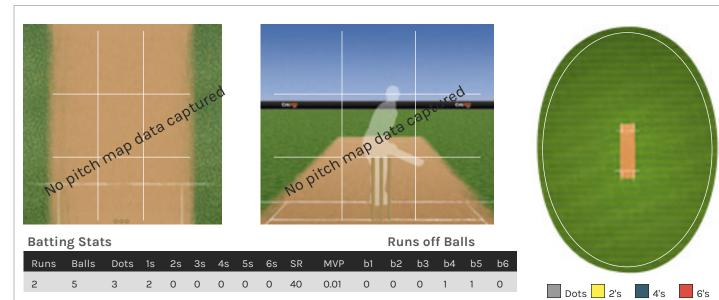
Nate Wiggins

Team: Eastern Suburbs, Floor Court Eastern Suburbs Premiers Played: 2022-03-12 R/H Batsmen, R/A Bowler Off Spin Age: 21



1's 3's 5's W's

1st Innings: Batting









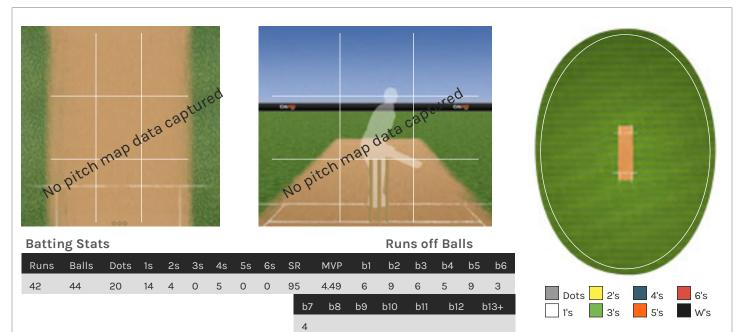


FJ Colson


Team: Eastern Suburbs, Floor Court Eastern Suburbs Premiers Played: 2022-03-12 R/H Batsmen, Wicket-keeper, R/A Bowler Medium Age: 31



1st Innings: Batting



2nd Innings: Bowling






TR Turner

Team: Upper Hutt United Cricket Club, NZCIS Premier Played: 2022-03-12 R/H Batsmen, R/A Bowler Medium Fast Age: 19




1st Innings: Bowling





Вол	wling	s Stat	S							Runs	s off	Balls	5	
О	М	R	W	Wides	NB	Economy	Av	MVP	b1	b2	b3	b4	b5	b6
7	0	48	0	3	1	6.86	-	-0.3	15	6	4	10	4	8
							b7	b8	b9	b10	b11	b12	2 k	o13+
Fiel	ding	State	S			1	0	0	0	0	0	(C	
Dis s	Dismissal Stumping Run Outs			Run Out (throw)	Run Outs (throw)			Run Outs (assist)				MVP		
1		0		1		0		0			()		2.97








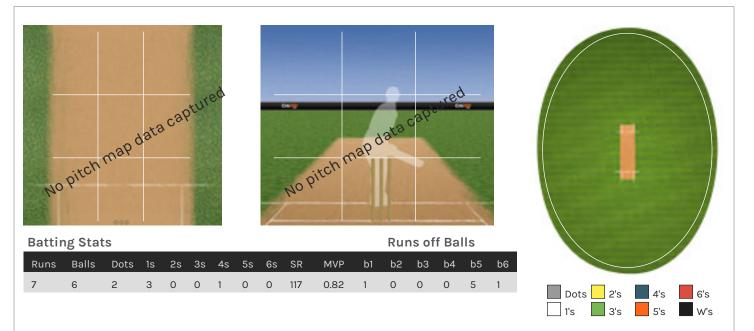
Tom Brooks

Team: Upper Hutt United Cricket Club, NZCIS Premier Played: 2022-03-12 Age: 18



1st Innings: Bowling









SS CHOUDHARY

Team: Upper Hutt United Cricket Club, NZCIS Premier Played: 2022-03-12 R/H Batsmen Age: 23



1st Innings: Bowling





cri	¢	-	

45	53	26	2 0	2	1	3	0	1	85	5	5.21	2	13	7	12	2	6
										b7	b8	b9	b10	b1	1	b12	b13+
										0	2	1					





TA Jones

Team: Upper Hutt United Cricket Club, NZCIS Premier Played: 2022-03-12 R/H Batsmen, Wicket-keeper Age: 21



1st Innings: Bowling








CR McLachlan

Team: Upper Hutt United Cricket Club, NZCIS Premier Played: 2022-03-12 Age: 22



1st Innings: Bowling











OR Newton

Team: Upper Hutt United Cricket Club, NZCIS Premier Played: 2022-03-12 L/H Batsmen, R/A Bowler Medium Fast Age: 33



1st Innings: Bowling








B Patel

Team: Upper Hutt United Cricket Club, NZCIS Premier Played: 2022-03-12 L/H Batsmen, L/A Bowler Orthodox Age: 25



1st Innings: Bowling









TA Simpson

Team: Upper Hutt United Cricket Club, NZCIS Premier Played: 2022-03-12 R/H Batsmen, R/A Bowler Fast Age: 23



1st Innings: Bowling








N Singh

Team: Upper Hutt United Cricket Club, NZCIS Premier Played: 2022-03-12 R/H Batsmen, R/A Bowler Slow Age: 23



1st Innings: Bowling









MJ Taylor *

Team: Upper Hutt United Cricket Club, NZCIS Premier Played: 2022-03-12 R/H Batsmen, R/A Bowler Medium Fast Age: 30



1st Innings: Bowling








CDM Wilson

Team: Upper Hutt United Cricket Club, NZCIS Premier Played: 2022-03-12 R/H Batsmen, R/A Bowler Medium Fast Age: 20



1st Innings: Bowling



(throw)

0




2nd Innings: Batting

1

0

(direct)

0



(assist)

1

1.25

0



Notes:			